



JPM US Select Equity A (dist) - USD / LU0247985343 / A0JKCH / JPMorgan AM (EU)

Last 05/28/2024 ¹	Country	В	ranch			Type of yield	Туре	
501.40 USD	United States of America	Mi	Mixed Sectors			paying dividend	nd Equity Fund	
■ JPM US Select Equity A (dist) - ■ Benchmark: IX Aktien USA USD	2021 2022		0,01 0,01	2024	100% 90% 80% 70% 60% 50% 40% 30% 20% 10% -10% -20%	Risk key figures SRI 1 Mountain-View Fund A A A A Yearly Performa 2023 2022 2021 2020 2019	2 3 4 ds Rating²	5 6 7 EDA ³ 63 +26.92% -22.26% +27.50% +23.68% +30.68%
Master data	2021 2022	Conditio		2024		Other figures		
Fund type	Single fund Issue surcharge					Minimum investmen	nent USD 35,000.00	
Category	Equit		Planned administr. fee		0.00%	Savings plan		
Sub category	Mixed Sector				0.00%	UCITS / OGAW		Yes
Fund domicile	Luxembour	g Redemption	Redemption charge		0.50%	Performance fee		0.00%
Tranch volume	(05/28/2024) USD 56.58 mi	I. Ongoing c	Ongoing charges		-	Redeployment fee		0.00%
Total volume	, , ,		Dividends			Investment com	pany	
Launch date	mi 5/15/200	-08.03.202	08.03.2024		0.01 USD		JPMo	organ AM (EU)
KESt report funds	5/15/200 Ye	08.03.202	08.03.2023		0.01 USD	PO Box 275, 2012, Luxembou		2, Luxembourg
Business year start	01.0	08.03.202	08.03.2022		0.01 USD	-		Luxembourg
Sustainability type	01.0	09.03.202	09.03.2021		0.01 USD			
Fund manager	Scott Davis, Shilpee Rain	10.03.202	10.03.2020		0.01 USD			
Performance	1M	6M	YTD	1Y		2Y 3Y	5Y	Since start
Performance	+4.59% +18	18% +	11.47%	+26.47%	+30.0	0% +25.84%	+97.31%	+411.86%
Performance p.a.	-	-	-	+26.55%	+14.0	6% +7.95%	+14.54%	+9.47%
Sharpe ratio	6.27	3.12	2.23	1.92	0	.61 0.24	0.56	0.31
Volatility	11.50% 11	63%	12.15%	11.86%	16.8	0% 17.36%	19.32%	18.42%
Worst month	3	08%	-3.08%	-4.55%	-8.6	3% -8.63%	-11.30%	-15.05%
Best month	- 8	82%	5.66%	8.82%	9.2	6% 9.26%	14.20%	14.20%
Maximum loss	-1.63% -5	78%	-5.78%	-10.15%	-18.2	9% -28.24%	-34.32%	-

Austria, Germany, Switzerland, United Kingdom, Luxembourg

¹ Important note on update status: The displayed date refers exclusively to the calculation of the NAV.
2 The Mountain-View Data Fund Rating calculates a computative ranking for funds using yield, volatility and trend data. For more information visit MVD Funds Rating
3 Displays the Ethical-Dynamical Ratio calculated according to standard criteria. The maximum value is 100. For more information visit EDA



JPM US Select Equity A (dist) - USD / LU0247985343 / A0JKCH / JPMorgan AM (EU)

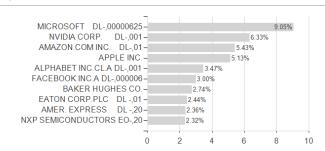
Assessment Structure

0

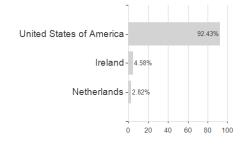


40

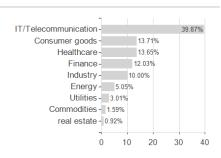
Largest positions



Countries Branches Currencies



20



100

