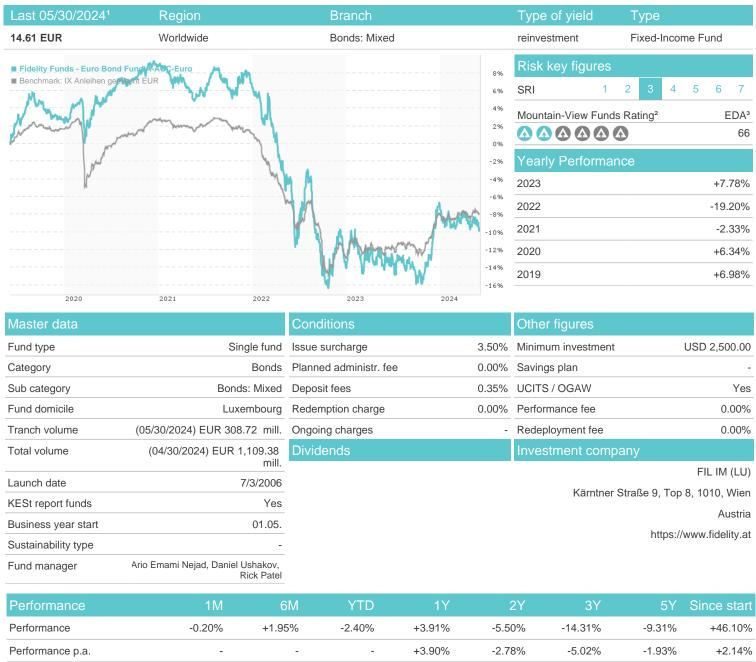




Fidelity Funds - Euro Bond Fund A-ACC-Euro / LU0251130638 / A0J22J / FIL IM (LU)



Performance	1M	6M	YTD	1Y	2Y	3Y	5Y	Since start
Performance	-0.20%	+1.95%	-2.40%	+3.91%	-5.50%	-14.31%	-9.31%	+46.10%
Performance p.a.	-	-	-	+3.90%	-2.78%	-5.02%	-1.93%	+2.14%
Sharpe ratio	-1.10	0.03	-1.71	0.02	-0.76	-1.12	-0.88	-0.37
Volatility	5.68%	5.85%	5.61%	6.57%	8.68%	7.84%	6.49%	4.44%
Worst month	-	-1.81%	-1.81%	-2.34%	-6.72%	-6.72%	-6.72%	-6.72%
Best month	-	4.47%	4.47%	4.47%	6.47%	6.47%	6.47%	6.47%
Maximum loss	-1.69%	-3.38%	-2.41%	-4.09%	-13.83%	-23.01%	-23.49%	-

Distribution permission

Austria, Germany, Switzerland, United Kingdom, Luxembourg

¹ Important note on update status: The displayed date refers exclusively to the calculation of the NAV.
2 The Mountain-View Data Fund Rating calculates a computative ranking for funds using yield, volatility and trend data. For more information visit MVD Funds Rating



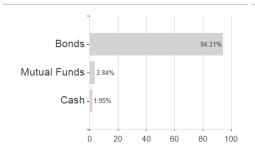


Fidelity Funds - Euro Bond Fund A-ACC-Euro / LU0251130638 / A0J22J / FIL IM (LU)

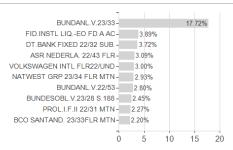
3 Displays the Ethical-Dynamical Ratio calculated according to standard criteria. The maximum value is 100. For more information visit EDA







Largest positions



Countries



Issuer Duration Currencies

