



smart-invest - GLOBAL EQUITY - B / LU0255681925 / A0JMXF / Axxion

Last 05/02/2024 ¹	Region		Branch			Type of yield	Туре	
37.90 EUR	Worldwide		Mixed Fund/Foc	us Equity		paying dividend	Mixed Fund	ı
■ smart-invest – GLOBAL EQU ■ Benchmark: IX Mischfonds ak	tienorientiert EUR	022	2023	2024	40.096 37.596 35.096 32.596 20.096 27.596 20.096 17.596 15.096 15.096 7.596 0.096 -2.596 0.096 -2.596 0.096 -1.596 10.096 -1.596 10.096 -1.596 10.096 -1.596 10.096 -1.596 10.096 -1.596 10.096 -1.596 10.096 -1.596	Risk key figures SRI 1 Mountain-View Funds A A A A A A Yearly Performar 2023 2022 2021 2020 2019	A	5 6 7 EDA ³ 67 +14.72% -14.64% +26.63% -2.06% +24.16%
Master data			onditions			Other figures		
Fund type	Single f		sue surcharge		5.26%	Minimum investment		EUR 25.00
Category	Mixed F		anned administr. fee		0.00%	Savings plan		-
Sub category	Mixed Fund/Focus Eq	quity De	eposit fees		0.06%	UCITS / OGAW		Yes
Fund domicile	Luxembo	ourg Re	edemption charge		0.00%	Performance fee		10.00%
Tranch volume	(05/02/2024) EUR 7.70	mill. O	ngoing charges		-	Redeployment fee		0.00%
Total volume	(05/02/2024) EUR 19.50	mill. D	ividends			Investment comp	any	
Launch date	7/5/2	2006						Axxion
KESt report funds		Yes				15, rue de Flax	weiler, 6776, 0	Grevenmacher
Business year start	01	.07.						Luxembourg
Sustainability type		-					https://	www.axxion.lu
Fund manager	Sand & Schott Gn		\/	454		0)/		0:
Performance	1M	6M	YTD	1Y		2Y 3Y	5Y	Since start
Performance	-2.07%	+9.35%		+10.69%	+9.2		+36.43%	+51.66%
Performance p.a.	-	-		+10.66%	+4.5		+6.40%	+2.36%
Sharpe ratio	-2.84	1.78	0.79	0.75	0	.05 0.14	0.19	-0.14
Volatility	9.25%	8.92%	8.70%	9.16%	13.4	2% 12.85%	13.36%	10.47%
Worst month	-	-3.40%	-3.40%	-3.40%	-6.5	2% -6.52%	-10.33%	-12.06%
Best month	-	5.34%	3.14%	5.34%	9.5	8% 9.58%	9.58%	9.58%
Maximum loss	-2.38%	-3.50%	-3.50%	-7.72%	-12.5	0% -17.96%	-22.10%	-

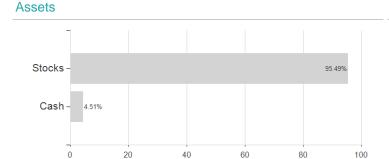
Austria, Germany, Luxembourg

¹ Important note on update status: The displayed date refers exclusively to the calculation of the NAV.
2 The Mountain-View Data Fund Rating calculates a computative ranking for funds using yield, volatility and trend data. For more information visit MVD Funds Rating
3 Displays the Ethical-Dynamical Ratio calculated according to standard criteria. The maximum value is 100. For more information visit EDA

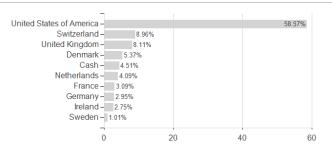


smart-invest - GLOBAL EQUITY - B / LU0255681925 / A0JMXF / Axxion

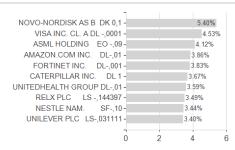




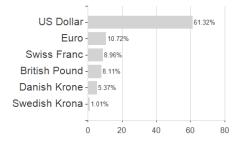




Largest positions







Branches

