



BNY Mellon Long-Term Global Equity Fund Euro C / IE00B29M2K49 / A0NG0Y / BNY Mellon Fund M.

Last 05/16/2024 ¹	Region		Branch			Type of yield	Туре	
4.79 EUR	Worldwide		Mixed Sectors			reinvestment	Equity Fund	d
■ BNY-Mellon Long-Term Globa ■ Benchmark: IX Aktien Welt EUF		M M		Wy M	65% 60% 55% 50% 45% 40% 35% 30% 25% 20% 15% 10% -5% -10% -15% -20%	Risk key figures SRI Mountain-View Funds Yearly Performar 2023 2022 2021 2020 2019	A	5 6 7 EDA ³ 71 +18.28% -14.56% +26.61% +7.26% +31.83%
Mostor data	2021	2022	Conditions	2024		Other figures		
Master data Fund type	Cin	gle fund	Conditions Issue surcharge		5.00%	Other figures Minimum investment	ELID	5,000,000.00
Category	Sili	Equity	Planned administr. fee		0.00%	Savings plan	EUR	
Sub category	Mixed	Sectors	Deposit fees		0.15%	UCITS / OGAW		Yes
Fund domicile		Ireland	Redemption charge		0.00%	Performance fee		0.00%
Tranch volume	(05/16/2024) EUR 210.15 mill.		Ongoing charges		-	Redeployment fee		0.00%
Total volume		_	Dividends			Investment comp	any	
Launch date	4/	18/2008					BNY M	lellon Fund M.
KESt report funds		Yes				160 Queen Victoria Street, EC4V4LA, London		
Business year start		01.01.					Uı	nited Kingdom
Sustainability type							https://www.b	nymellon.com
Fund manager		mansatz						
Performance	1M	6	M YTD	1Y		2Y 3Y	5Y	Since start
Performance	+2.41%	+13.95	% +8.82%	+17.41%	+25.7	5% +32.86%	+66.52%	+374.60%
Performance p.a.	-			+17.36%	+12.1	2% +9.93%	+10.72%	+10.17%
Sharpe ratio	2.99	3.0	01 2.34	1.40	0	.67 0.46	0.43	0.43
Volatility	9.97%	8.75	% 9.36%	9.72%	12.4	7% 13.27%	15.96%	14.87%
Worst month	-	-3.73	% -3.73%	-3.73%	-6.3	-6.92%	-9.90%	-9.90%
Best month	-	5.60	% 4.47%	5.60%	11.2	3% 11.23%	11.23%	11.23%
Maximum loss	-1.87%	-5.08	% -5.08%	-7.83%	-13.3	6% -19.72%	-29.86%	-

Austria, Germany, Switzerland, United Kingdom


¹ Important note on update status: The displayed date refers exclusively to the calculation of the NAV.
2 The Mountain-View Data Fund Rating calculates a computative ranking for funds using yield, volatility and trend data. For more information visit MVD Funds Rating
3 Displays the Ethical-Dynamical Ratio calculated according to standard criteria. The maximum value is 100. For more information visit EDA



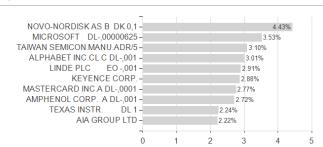


BNY Mellon Long-Term Global Equity Fund Euro C / IE00B29M2K49 / A0NG0Y / BNY Mellon Fund M.

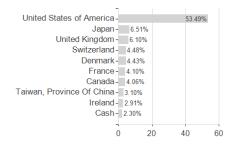




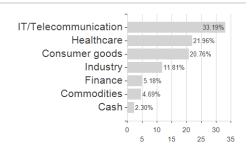
Largest positions



Countries **Branches** Currencies



20



100

