



# Zantke Euro High Yield AMI I (a) / DE000A0YAX49 / A0YAX4 / Ampega Investment

| Last 05/29/20241   | Region                                      | Branch                                 |   | Type of yield   | Type                             |  |
|--|---|--|---|---|----------------------------------|--|
| 117.07 EUR   | Worldwide                                   | Corporate Bonds                        |   | paying dividend   | ividend Fixed-Income Fund        |  |
| ■ Zantke Euro High Yield AMI I ■ Benchmark: IX Anleihen High Y |   |  | 8% 7% 6% 6% 4% 3% 4% 3% 1% 0% -1% -2% -3% -4% -5% -6% -7% -6% -9% -10% -11% -12% -13% -12% -13% -14% -15% -15% -15% -15% -16% -15% -16% | Risk key figures  SRI 1  Mountain-View Fund  A A A A  Yearly Performa  2023  2022  2021  2020  2019 | 72                               |  |
| 2020   | 2021 2022                                   | 2023                                   | 2024  |   |                                  |  |
| Master data  |   | Conditions                             |   | Other figures   |                                  |  |
| Fund type  | Single fund                                 | Issue surcharge                        | 2.00%   |   | EUR 100,000.00                   |  |
| Category   | Bonds                                       | Planned administr. fee 0.00%           |   |   | -<br>Yes                         |  |
| Sub category   | Corporate Bonds                             | Deposit fees                           | 0.10%   | UCITS / OGAW  |                                  |  |
| Fund domicile  | Germany                                     | Redemption charge                      | 0.00%   |   | 0.00%                            |  |
| Tranch volume  | (05/29/2024) EUR 10.19 mill.                | Ongoing charges                        |   | Redeployment fee 0.00%  |                                  |  |
| Total volume   | (05/28/2024) EUR 45.51 mill.                | Dividends                              |   | Investment comp   |                                  |  |
| Launch date  | 3/19/2010                                   | 28.11.2023                             | 3.00 EUR  | Ampega Investmen  |                                  |  |
| KESt report funds  | Yes   | 09.03.2022                             | 2.51 EUR  | Charles-de-Gaulle-Platz 1, 50679, Köln  |                                  |  |
|  |   |  |   | Germany   |                                  |  |
| Business year start  | 01.01.                                      | 10.03.2021                             | 2.60 EUR  | _   | ŕ                                |  |
| Business year start Sustainability type Fund manager           | 01.01.  Zantke & Cie. Asset Management GmbH | 10.03.2021<br>23.04.2020<br>07.03.2019 | 2.60 EUR<br>2.77 EUR<br>3.28 EUR  | -   | Germany<br>https://www.ampega.de |  |
| Sustainability type  | Zantke & Cie. Asset Management<br>GmbH      | 23.04.2020                             | 2.77 EUR<br>3.28 EUR  | -   | •                                |  |

| Performance      | 1M     | 6M     | YTD    | 1Y     | 2Y      | 3Y      | 5Y      | Since start |
|------------------|--------|--------|--------|--------|---------|---------|---------|-------------|
| Performance      | +0.56% | +4.59% | +1.90% | +9.24% | +9.06%  | -0.92%  | +5.18%  | +87.61%     |
| Performance p.a. | -      | -      | -      | +9.24% | +4.43%  | -0.31%  | +1.01%  | +4.53%      |
| Sharpe ratio     | 2.90   | 3.07   | 0.64   | 2.52   | 0.14    | -0.96   | -0.53   | 0.18        |
| Volatility       | 1.11%  | 1.85%  | 1.48%  | 2.17%  | 4.58%   | 4.26%   | 5.22%   | 4.10%       |
| Worst month      | -      | -0.10% | -0.10% | -0.53% | -8.96%  | -8.96%  | -12.80% | -12.80%     |
| Best month       | -      | 2.71%  | 2.42%  | 2.71%  | 5.95%   | 5.95%   | 6.59%   | 6.80%       |
| Maximum loss     | -0.09% | -0.55% | -0.55% | -2.07% | -10.05% | -19.19% | -19.61% | -           |

Germany

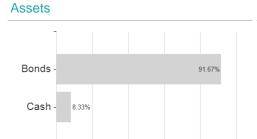
<sup>1</sup> Important note on update status: The displayed date refers exclusively to the calculation of the NAV.
2 The Mountain-View Data Fund Rating calculates a computative ranking for funds using yield, volatility and trend data. For more information visit MVD Funds Rating
3 Displays the Ethical-Dynamical Ratio calculated according to standard criteria. The maximum value is 100. For more information visit EDA





# Zantke Euro High Yield AMI I (a) / DE000A0YAX49 / A0YAX4 / Ampega Investment


#### Assessment Structure



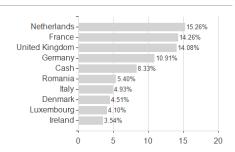
80

100

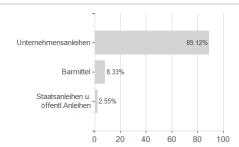
## Largest positions



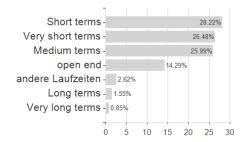
## Countries



#### Issuer







## Currencies

