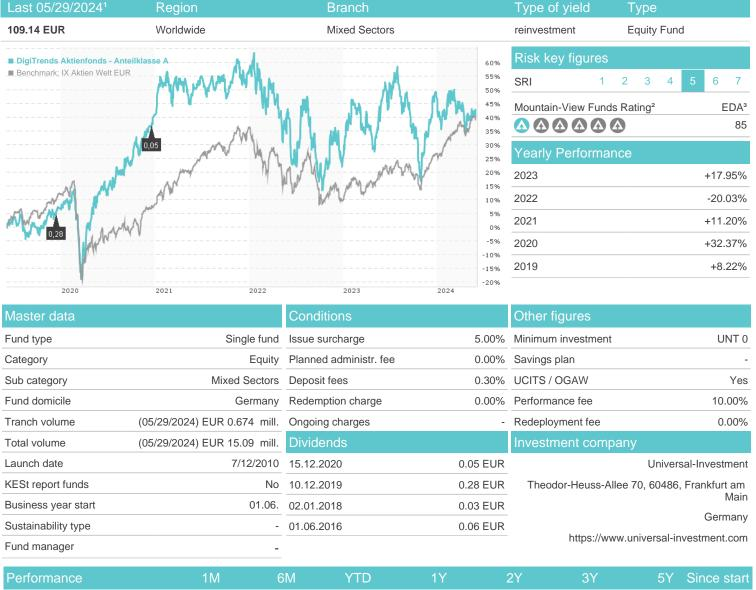




DigiTrends Aktienfonds - Anteilklasse A / DE000A0YAEH5 / A0YAEH / Universal-Investment



Performance	1M	6M	YTD	1Y	2Y	3Y	5Y	Since start
Performance	-0.68%	+3.49%	-4.92%	-3.79%	-1.69%	-7.03%	+39.29%	+9.68%
Performance p.a.	-	-	-	-3.79%	-0.85%	-2.40%	+6.84%	+0.67%
Sharpe ratio	-0.83	0.18	-0.84	-0.40	-0.21	-0.30	0.15	-0.22
Volatility	14.16%	18.45%	18.40%	18.95%	21.90%	21.00%	20.42%	13.97%
Worst month	-	-5.69%	-5.69%	-14.01%	-14.01%	-14.01%	-14.01%	-14.01%
Best month	-	14.69%	8.74%	14.69%	18.12%	18.12%	18.12%	18.12%
Maximum loss	-1.91%	-10.79%	-10.79%	-26.22%	-26.22%	-30.49%	-30.49%	-

Distribution permission

Germany


¹ Important note on update status: The displayed date refers exclusively to the calculation of the NAV.
2 The Mountain-View Data Fund Rating calculates a computative ranking for funds using yield, volatility and trend data. For more information visit MVD Funds Rating

³ Displays the Ethical-Dynamical Ratio calculated according to standard criteria. The maximum value is 100. For more information visit EDA



DigiTrends Aktienfonds - Anteilklasse A / DE000A0YAEH5 / A0YAEH / Universal-Investment

Assessment Structure



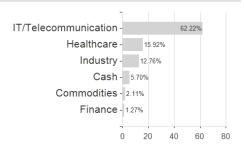
Largest positions



Countries Branches Currencies



20



100

