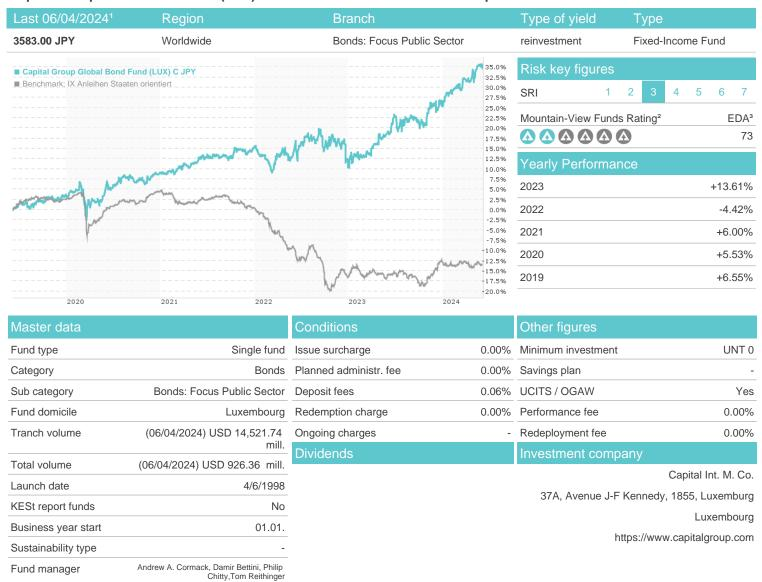




Capital Group Global Bond Fund (LUX) C JPY / LU0152892286 / 749934 / Capital Int. M. Co.



Performance	1M	6M	YTD	1Y	2Y	3Y	5Y	Since start
Performance	+1.39%	+6.99%	+7.34%	+13.39%	+16.07%	+19.63%	+35.11%	+179.40%
Performance p.a.	-	-	-	+13.39%	+7.76%	+6.15%	+6.20%	+4.00%
Sharpe ratio	2.96	1.59	2.44	1.37	0.50	0.34	0.37	0.03
Volatility	5.12%	6.75%	5.95%	7.02%	7.94%	7.07%	6.53%	8.48%
Worst month	-	-0.75%	-0.75%	-0.75%	-4.95%	-4.95%	-4.95%	-13.78%
Best month	-	2.70%	2.70%	3.36%	3.36%	3.36%	3.36%	8.38%
Maximum loss	-0.75%	-2.21%	-2.21%	-3.41%	-7.90%	-7.90%	-8.69%	-

Distribution permission

Fund manager

Austria, Germany, Switzerland, United Kingdom

¹ Important note on update status: The displayed date refers exclusively to the calculation of the NAV.

² The Mountain-View Data Fund Rating calculates a computative ranking for funds using yield, volatility and trend data. For more information visit MVD Funds Rating





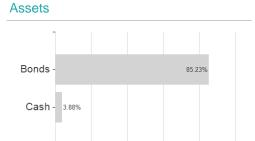
Capital Group Global Bond Fund (LUX) C JPY / LU0152892286 / 749934 / Capital Int. M. Co.

3 Displays the Ethical-Dynamical Ratio calculated according to standard criteria. The maximum value is 100. For more information visit EDA



0

20



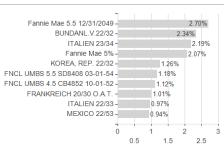
40

60

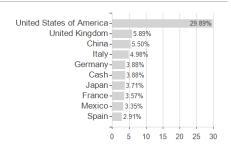
80

100

Largest positions



Countries



Issuer Duration Currencies

