



JPM Emerging Markets Local Currency Debt A (div) - EUR / LU0748140778 / A1JT9S / JPMorgan AM (EU)

Last 06/04/2024 ¹	Region		Branch		Type of yield	Туре	
48.98 EUR	Emerging Markets		Government Bonds		paying dividend	Fixed-Incor	ne Fund
■ JPM Emerging Markets Local of Benchmark IX / nleihen Staaten	TEM MANAGEMENT OF THE PARTY OF	2022	2023 2024	12% 10% 8% 6% 4% 2% -0% -4% -6% -8% -10% -12% -14% -16% -20% -22%	Risk key figures SRI 1 Mountain-View Funds A A A A A Yearly Performan 2023 2022 2021 2020 2019	Δ	5 6 7 EDA ³ 71 +9.17% -3.03% -0.05% -6.05% +14.87%
Master data			Conditions		Other figures		
Fund type	Single	e fund	Issue surcharge	3.00%	Minimum investment	U	SD 35,000.00
Category	Bonds		Planned administr. fee 0.00%		Savings plan		-
Sub category	Government Bonds		Deposit fees 0.00%		UCITS / OGAW		Yes
Fund domicile	Luxembourg		Redemption charge 0.50%		Performance fee		0.00%
Tranch volume	(06/04/2024) USD 11.14 mill. (06/04/2024) USD 1,252.06 mill. 5/23/2012 Yes 01.07.		Ongoing charges -		, .,		0.00%
Total volume			Dividends		Investment comp	any	
Launch date			08.05.2024 0.85 EUR		-		
KESt report funds			08.02.2024 0.88 EUR				
Business year start			08.11.2023 0.83 EUF 08.08.2023 0.82 EUF				Luxembourg
Sustainability type					-		
Fund manager	Didier Lambert, Pierre-Yves I Julie	Bareau, en Allard	11.05.2023 0.7	9 EUR			
Performance	1M		M YTD 1Y	2	2Y 3Y	5Y	Since start
Performance	-1.39%	-1.28	3% -2.44% +0.76%	+4.21	1% +3.97%	+6.53%	+9.79%
Performance p.a.	-		- +0.76%	+2.09	9% +1.31%	+1.27%	+0.78%
Sharpe ratio	-4.75	-1.	26 -1.95 -0.51	-0.	.27 -0.40	-0.35	-0.36
Volatility	4.20%	5.04	4.85% 5.99%	6.20	0% 6.24%	7.15%	8.33%
Worst month	-	-1.52	2% -1.52% -1.79%	-2.39	9% -2.39%	-11.85%	-11.85%
Best month	-	2.43	2.43% 2.98%	3.12	2% 3.12%	4.36%	7.87%
Maximum loss	-2.35%	-3.28	3% -3.28% -5.34%	-6.34	4% -7.80%	-18.74%	

Austria, Germany, Switzerland, United Kingdom, Luxembourg

¹ Important note on update status: The displayed date refers exclusively to the calculation of the NAV.
2 The Mountain-View Data Fund Rating calculates a computative ranking for funds using yield, volatility and trend data. For more information visit MVD Funds Rating
3 Displays the Ethical-Dynamical Ratio calculated according to standard criteria. The maximum value is 100. For more information visit EDA

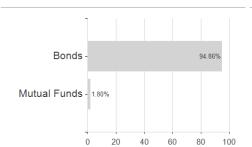





JPM Emerging Markets Local Currency Debt A (div) - EUR / LU0748140778 / A1JT9S / JPMorgan AM (EU)

Assessment Structure

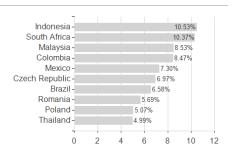
Assets



Largest positions



Countries



Issuer Duration Currencies

