



JPM Asia Growth C (acc) - USD / LU0943624584 / A1W0GT / JPMorgan AM (EU)


Last 05/28/20241	Region	Branch			Type of yield	Туре	
171.07 USD	Asia (excl. Japan)	Mixed Sectors			reinvestment	Equity Fund	d
■ JPM Asia Growth C (acc) - US ■ Benchmark: IX Aktien Asien ohr	4.71		Many M	90% 80% 70% 60% 50% 40% 30% 10% 0% -10%	Risk key figures SRI 1 Mountain-View Funds A A A A A Yearly Performar 2023 2022 2021 2020 2019	A	5 6 7 EDA ³ 77 +0.51% -23.54% -7.16% +35.36% +27.42%
2020	2021 2022	2023	2024				
Master data		Conditions			Other figures		40.000.000.00
Fund type	Single fur			0.00%	Minimum investment	USD	10,000,000.00
Category Sub category	Equi Mixed Sector	<u> </u>		0.00%	Savings plan UCITS / OGAW		Yes
Fund domicile	Luxemboui	'			Performance fee		0.00%
Tranch volume	(05/28/2024) USD 257.94 mi				Redeployment fee		0.00%
Total volume	(05/28/2024) USD 744.81 mi				Investment comp	anv	0.0070
Launch date	9/13/201				miredinent demp		organ AM (EU)
KESt report funds	Ye	_			PO		2, Luxembourg
Business year start	01.0	•					Luxembourg
Sustainability type					https://www.jpn	norganassetm	anagement.de
Fund manager	Joanna Kwok, Mark David	S					
Performance	1M	6M YTD	1Y	:	2Y 3Y	5Y	Since start
Performance	+4.76% +9	83% +7.94%	+7.91%	+0.1	7% -27.15%	+23.48%	+71.07%
Performance p.a.	-		+7.91%	+0.0	9% -10.01%	+4.30%	+5.14%
Sharpe ratio	7.01	1.25 1.24	0.28	-0	.22 -0.74	0.02	0.08
Volatility	10.79% 13	56% 13.73%	14.70%	17.3	0% 18.81%	20.37%	17.74%
Worst month	5	86% -5.86%	-6.79%	-12.4	0% -12.40%	-12.40%	-12.40%
Best month	- 6	16% 4.60%	6.16%	19.8	3% 19.83%	19.83%	19.83%

Austria, Germany, Switzerland, United Kingdom, Luxembourg


¹ Important note on update status: The displayed date refers exclusively to the calculation of the NAV.
2 The Mountain-View Data Fund Rating calculates a computative ranking for funds using yield, volatility and trend data. For more information visit MVD Funds Rating
3 Displays the Ethical-Dynamical Ratio calculated according to standard criteria. The maximum value is 100. For more information visit EDA



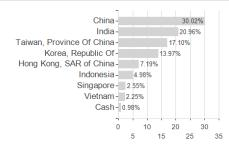
JPM Asia Growth C (acc) - USD / LU0943624584 / A1W0GT / JPMorgan AM (EU)



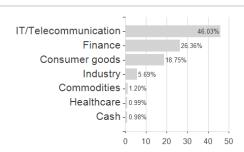
Largest positions



Countries **Branches** Currencies



20



100

