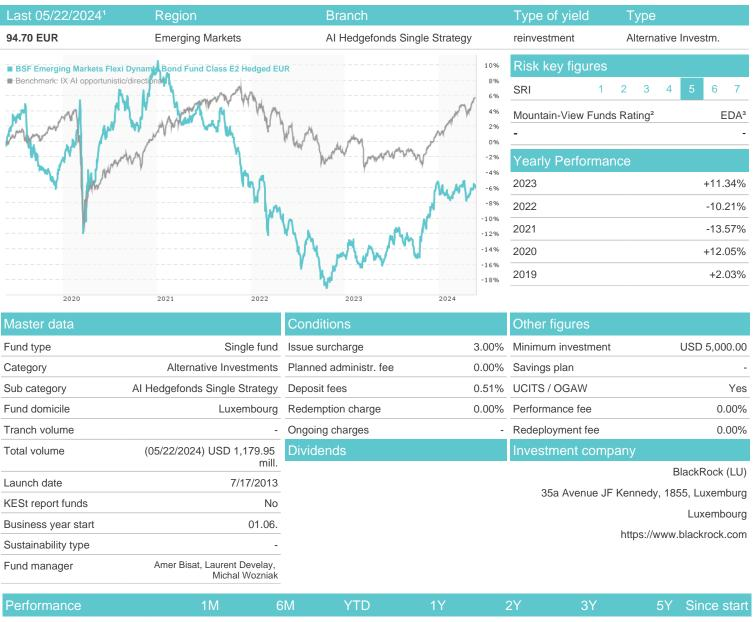




## BSF Emerging Markets Flexi Dynamic Bond Fund Class E2 Hedged EUR / LU0949128143 / A1W1NB / BlackRock (LU)



Performance	1M	6M	YTD	1Y	2Y	3Y	5Y	Since start
Performance	+1.35%	+4.02%	-0.75%	+10.97%	+6.21%	-9.23%	-5.60%	-5.30%
Performance p.a.	-	-	-	+10.94%	+3.06%	-3.18%	-1.15%	-0.50%
Sharpe ratio	3.80	0.75	-1.15	1.11	-0.12	-1.07	-0.63	-0.61
Volatility	3.65%	5.94%	5.02%	6.46%	6.16%	6.56%	7.95%	7.12%
Worst month	-	-1.46%	-1.46%	-2.47%	-4.71%	-5.36%	-8.89%	-8.89%
Best month	-	4.01%	4.01%	4.01%	4.01%	4.01%	5.81%	5.81%
Maximum loss	-0.48%	-2.83%	-2.83%	-4.47%	-10.02%	-23.04%	-26.80%	-

Austria, Germany, Switzerland

<sup>1</sup> Important note on update status: The displayed date refers exclusively to the calculation of the NAV.
2 The Mountain-View Data Fund Rating calculates a computative ranking for funds using yield, volatility and trend data. For more information visit MVD Funds Rating



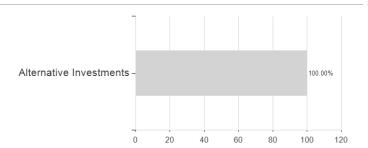


# BSF Emerging Markets Flexi Dynamic Bond Fund Class E2 Hedged EUR / LU0949128143 / A1W1NB / BlackRock (LU)

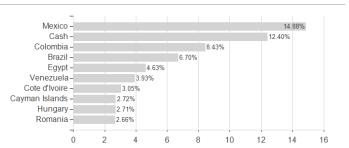
3 Displays the Ethical-Dynamical Ratio calculated according to standard criteria. The maximum value is 100. For more information visit EDA

### Assessment Structure





## Countries



## Largest positions



## Currencies

