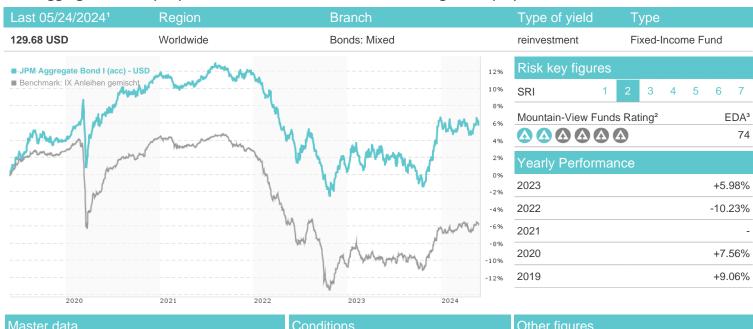




JPM Aggregate Bond I (acc) - USD / LU0430493998 / A0X8TL / JPMorgan AM (EU)



| Master data | | | | | |
|---------------------|---------------------------------------|--|--|--|--|
| Fund type | Single fund | | | | |
| Category | Bonds | | | | |
| Sub category | Bonds: Mixed | | | | |
| Fund domicile | Luxembourg | | | | |
| Tranch volume | (05/24/2024) USD 504.44 mill. | | | | |
| Total volume | (05/24/2024) USD 4,040.45 mill. | | | | |
| Launch date | 10/9/2013 | | | | |
| KESt report funds | Yes | | | | |
| Business year start | 01.07. | | | | |
| Sustainability type | - | | | | |
| Fund manager | Myles Bradshaw, Iain Stealey and TEAM | | | | |

| Conditions | | Other figures | |
|------------------------|-------|--------------------|-------------------|
| Issue surcharge | 0.00% | Minimum investment | USD 10,000,000.00 |
| Planned administr. fee | 0.00% | Savings plan | - |
| Deposit fees | 0.00% | UCITS / OGAW | Yes |
| Redemption charge | 0.00% | Performance fee | 0.00% |
| Ongoing charges | - | Redeployment fee | 0.00% |
| Dividends | | Investment compan | у |

JPMorgan AM (EU)

PO Box 275, 2012, Luxembourg

Luxembourg

https://www.jpmorganassetmanagement.de

| Performance | 1M | 6M | YTD | 1Y | 2Y | 3Y | 5Y | Since start |
|------------------|--------|--------|--------|--------|--------|---------|---------|-------------|
| Performance | +0.87% | +4.12% | -0.48% | +4.06% | +1.01% | -4.27% | +6.02% | +29.68% |
| Performance p.a. | - | - | - | +4.05% | +0.50% | -1.44% | +1.17% | +2.48% |
| Sharpe ratio | 2.19 | 1.17 | -1.42 | 0.06 | -0.73 | -1.30 | -0.67 | -0.42 |
| Volatility | 3.35% | 4.00% | 3.54% | 4.06% | 4.51% | 4.05% | 3.94% | 3.14% |
| Worst month | - | -1.42% | -1.42% | -1.64% | -3.03% | -3.03% | -3.03% | -3.03% |
| Best month | - | 3.54% | 3.54% | 3.54% | 3.54% | 3.54% | 3.54% | 3.54% |
| Maximum loss | -0.74% | -1.94% | -1.70% | -3.87% | -7.34% | -13.64% | -13.64% | - |

Austria, Germany, Switzerland, Luxembourg

¹ Important note on update status: The displayed date refers exclusively to the calculation of the NAV.
2 The Mountain-View Data Fund Rating calculates a computative ranking for funds using yield, volatility and trend data. For more information visit MVD Funds Rating



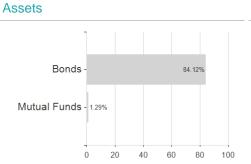


JPM Aggregate Bond I (acc) - USD / LU0430493998 / A0X8TL / JPMorgan AM (EU)

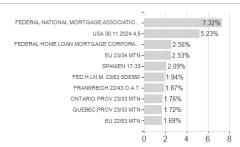
3 Displays the Ethical-Dynamical Ratio calculated according to standard criteria. The maximum value is 100. For more information visit EDA

Assessment Structure

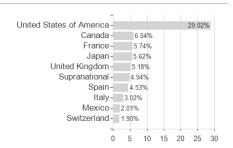




Largest positions



Countries



Issuer Duration Currencies

