



DWS Invest Multi Opport.RMB LDMH / LU1289539220 / DWS2DD / DWS Investment SA

Last 05/22/2024 ¹	Region		Branch		Type of yield	Туре	
95.06 CNY	Worldwide		Mixed fund/flexible		paying dividend	Mixed Fund	I
■ DWS Invest Multi Opport.RMB LDM ■ Benchmark: IX DF Mischfonds flexible		W^1	2023 2024	30% 28% 26% 26% 20% 18% 16% 110% 8% 65% 44% 29% -44% -69% -88% -109% -12% -14%	Risk key figures SRI 1 Mountain-View Funds A A A A A A Yearly Performar 2023 2022 2021 2020 2019	A	5 6 7 EDA ³ 79 +6.61% -5.99% +16.18% -1.47% +16.23%
Master data			Conditions		Other figures		
Fund type	Single fu	und	Issue surcharge	4.00%	Minimum investment		UNT 0
Category	Mixed Fund		Planned administr. fee 0.00		Savings plan Y		Yes
Sub category	Mixed fund/flexible		Deposit fees 0.00%		UCITS / OGAW		Yes
Fund domicile	Luxembourg		Redemption charge	Performance fee 0.00		0.00%	
Tranch volume (0	(05/22/2024) EUR 0.069 mill.		Ongoing charges -		Redeployment fee		0.00%
Total volume (03	/28/2024) EUR 291.57 r	nill.	Dividends		Investment comp	any	
Launch date	10/15/20)15	21.05.2024 0.5	0 CNY		DWS I	nvestment SA
KESt report funds			17.04.2024 0.5	0 CNY	Mainzer Landstraße 11-17, 60329,		
Business year start			18.03.2024 0.5	0 CNY			Main Germany
Sustainability type			16.02.2024 0.5	0 CNY		https://www.dws.de	
Fund manager Hen			17.01.2024 0.5	0 CNY	mps.//www.uws.ue		
Performance	1M	6	M YTD 1Y	4	2Y 3Y	5Y	Since start
Performance	+2.54% +	7.66	% +4.90% +6.37%	+10.0	1% +13.85%	+29.74%	+46.93%
Performance p.a.	-		- +6.35%	+4.89	9% +4.43%	+5.34%	+5.24%
Sharpe ratio	6.73	2.	37 2.10 0.58	0	.19 0.10	0.23	0.25
Volatility	4.74%	4.26	% 4.45% 4.42%	5.7	3% 5.88%	6.55%	5.75%
Worst month		1.22	% -1.22% -2.00%	-4.4	9% -4.49%	-11.10%	-11.10%
Best month	-	3.65	% 2.94% 3.65%	5.02	2% 5.02%	5.92%	5.92%
Maximum loss	-0.68%	2.11	% -2.11% -4.91%	-8.3	5% -10.80%	-20.77%	-

Austria, Germany, Switzerland

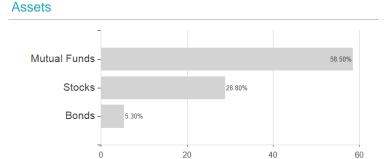
¹ Important note on update status: The displayed date refers exclusively to the calculation of the NAV.
2 The Mountain-View Data Fund Rating calculates a computative ranking for funds using yield, volatility and trend data. For more information visit MVD Funds Rating
3 Displays the Ethical-Dynamical Ratio calculated according to standard criteria. The maximum value is 100. For more information visit EDA





DWS Invest Multi Opport.RMB LDMH / LU1289539220 / DWS2DD / DWS Investment SA





Countries

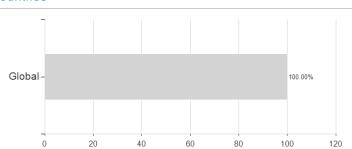
Currencies

Norwegian Kroner - 0.40%

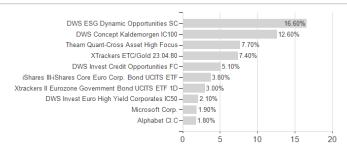
Canadian Dollar - 0.30%

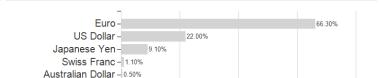
Danish Krone - 0.30%

0



Largest positions





20

40

60

80