



Raiffeisen-NewInfrastr.-ESG-Aktien(RZ)A / AT0000A1U5Q4 / 0A1U5Q / Raiffeisen KAG

Last 05/28/2024 ¹	Region		Branch			Type of yield	Туре	
129.04 EUR	Worldwide		Sector Infrastru	cture		paying dividend	Equity Fund	d
■ Raiffeisen-NewInfrastrESG ■ Benchmark: IX Aktien Infrastru		2022	1.11 1.11 2023	2.9	55% 50% 45% 40% 35% 30% 25% 20% 15% 10% -5% -10% -15% -20% -25% -30%	Risk key figures SRI Mountain-View Func A A A A Yearly Performa 2023 2022 2021 2020 2019	Δ	5 6 7 EDA ³ 77 +13.09% -7.33% +25.37% -2.00% +17.39%
Master data	2021	2022	Conditions	2024		Other figures		
Fund type	Sinc	gle fund	Issue surcharge		4.00%		i	UNT 0
Category	Equity		Planned administr. fee 0.00%					
Sub category	Sector Infrastructure		Deposit fees 0.00%		UCITS / OGAW		Yes	
Fund domicile	Austria		Redemption charge 0.00%		Performance fee		0.00%	
Tranch volume	(05/28/2024) EUR 1.01 mill.		Ongoing charges		-	Redeployment fee		0.00%
Total volume	(05/28/2024) EUR 71.	18 mill.	Dividends			Investment comp	oany	
Launch date	4/3/2017		16.10.2023 2.90 EU		2.90 EUR		R	aiffeisen KAG
KESt report funds	Yes		17.10.2022 1.11		1.11 EUR	Mooslackengasse 12, 1190, Wier		2, 1190, Wien
Business year start	01.08.		15.10.2021		1.09 EUR	Austria		Austria
Sustainability type	Ethics/ecology				1.40 EUR		https	s://www.rcm.at
Fund manager		TEAM	15.10.2019		2.34 EUR			
Performance	1M	6	M YTD	1Y		2Y 3Y	5Y	Since start
Performance	+4.24%	+17.80	% +11.21%	+15.67%	+18.3	1% +24.20%	+56.91%	+47.39%
Performance p.a.	-			+15.71%	+8.7	8% +7.48%	+9.42%	+5.57%
Sharpe ratio	8.10	4.2	23 3.23	1.25	0	.42 0.30	0.34	0.12
Volatility	8.00%	8.36	8.16%	9.60%	11.9	7% 12.31%	16.41%	15.01%
Worst month	-	-0.38	-0.38%	-6.86%	-9.2	3% -9.23%	-21.70%	-21.70%
Best month	-	7.30	5.24%	7.30%	7.9	7% 7.97%	12.84%	12.84%
Maximum loss	-1.02%	-2.84	-2.84%	-13.59%	-13.5	9% -13.92%	-38.42%	-


Austria

¹ Important note on update status: The displayed date refers exclusively to the calculation of the NAV.
2 The Mountain-View Data Fund Rating calculates a computative ranking for funds using yield, volatility and trend data. For more information visit MVD Funds Rating
3 Displays the Ethical-Dynamical Ratio calculated according to standard criteria. The maximum value is 100. For more information visit EDA

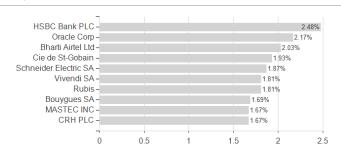




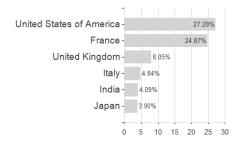
Raiffeisen-NewInfrastr.-ESG-Aktien(RZ)A / AT0000A1U5Q4 / 0A1U5Q / Raiffeisen KAG



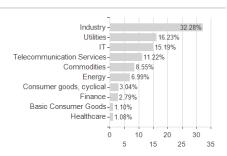
Largest positions



Branches Currencies Countries



20



100

