



# iShares \$ Floating Rate Bd.U.E.EUR D H / IE00BF11F458 / A2DUC4 / BlackRock AM (IE)

| Last 05/28/2024 <sup>1</sup>                                  | Region                       |                 | Branch                                 |        |  | Type of yield  | Туре     |  |
|---|------------------------------|-----------------|--|--------|--|--|----------|--|
| 4.40 EUR  | Worldwide                    |                 | ETF Bonds                              |        |  | paying dividend Alternative Investm  |          | Investm.   |
| ■ iShares \$ Floating Rate Bd.U ■ Benchmark: IX ETF Unternehn |                              |                 | 0.1053                                 | 0.1391 | 9% 896 796 696 496 396 296 196 -196 -296 -396 -496 -596 -696 -796 -896 -1096 | Risk key figures  SRI 1  Mountain-View Fund  A A A A  Yearly Performan  2023  2022  2021  2020  2019 | <b>A</b> | 5 6 7  EDA <sup>3</sup> 72  +4.53%  -0.67%  -0.47%  +0.91% |
| 2020  | 2021                         | 2022            | 2023                                   | 2024   |  | Other Commen   |          |  |
| Master data   |                              |                 | Conditions                             |        | 2.222/   | Other figures  |          |  |
| Fund type   |                              | e fund<br>Bonds | Issue surcharge Planned administr. fee |        | 0.00%  | Minimum investment   |          | UNT 1  |
| Category Sub category   |                              | Bonds           | Deposit fees                           |        | 0.00%  | Savings plan UCITS / OGAW  |          | Yes  |
| Fund domicile   | Ireland                      |                 |  |        | 0.00%  |  |          | 0.00%  |
| Tranch volume   | (05/28/2024) USD 48.69 mill. |                 | Ongoing charges -                      |        | -  |  |          | 0.00%  |
| Total volume  | (05/28/2024) USD 2,916.34    |                 | Dividends                              |        | Investment company   |  |          |  |
|   |                              | mill.           | 16.05.2024                             | 0.     | 13 EUR   |  |          | kRock AM (IE)  |
| Launch date   | 8/8/2017<br>Yes<br>01.11.    |                 | 16.11.2023 0.14 EUR                    |        | 14 EUR   | United Kingdom   |          | l 2DL, London  |
| KESt report funds   |                              |                 | 19.05.2023 0.11 EUR                    |        | 11 EUR   |  |          | nited Kingdom  |
| Business year start   |                              |                 | 17.11.2022 0.05 EU                     |        | 05 EUR   |  |          | blackrock.com  |
| Sustainability type   | BlackRock Asset Management   |                 | 12.05.2022 0.01 EUF                    |        | 01 EUR   |  |          |  |
| Fund manager Performance                                      |                              | d Limit         | M YTD                                  | 1Y     | ,  | 2Y 3Y  | 5Y       | Since start  |
| Performance   | +0.41%                       | +2.74           |  | +5.11% | +6.88  |  | +5.26%   | +4.65%   |
| Performance p.a.  | -                            | . 2.17          |  | +5.13% | +3.39  |  | +1.03%   | +0.67%   |
| Sharpe ratio  | 8.42                         | 8               | 03 9.09                                | 3.19   |  | .87 -4.18  | -2.73    | -3.54  |
| Volatility  | 0.17%                        | 0.22            |  | 0.42%  | 0.47   |  | 1.02%    | 0.88%  |
| Worst month   | -                            | 0.37            |  | 0.31%  | -0.54  |  | -3.66%   | -3.66%   |
| Best month  | -                            | 0.53            |  | 0.53%  | 0.59   |  | 1.65%    | 1.65%  |
| Maximum loss  | 0.00%                        | 0.00            |  | -0.23% | -0.66  |  | -5.19%   | 1.0070   |
| Maximum 1033  | 0.0076                       | 0.00            | 0.0076                                 | 0.20/0 | -0.00  | -1.11/0  | J. 13/0  |  |


Austria, Germany, Switzerland

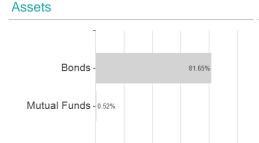
<sup>1</sup> Important note on update status: The displayed date refers exclusively to the calculation of the NAV.
2 The Mountain-View Data Fund Rating calculates a computative ranking for funds using yield, volatility and trend data. For more information visit MVD Funds Rating
3 Displays the Ethical-Dynamical Ratio calculated according to standard criteria. The maximum value is 100. For more information visit EDA





## iShares \$ Floating Rate Bd.U.E.EUR D H / IE00BF11F458 / A2DUC4 / BlackRock AM (IE)






40

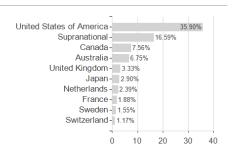
80

100

### Largest positions



#### Countries



Issuer Duration Currencies

