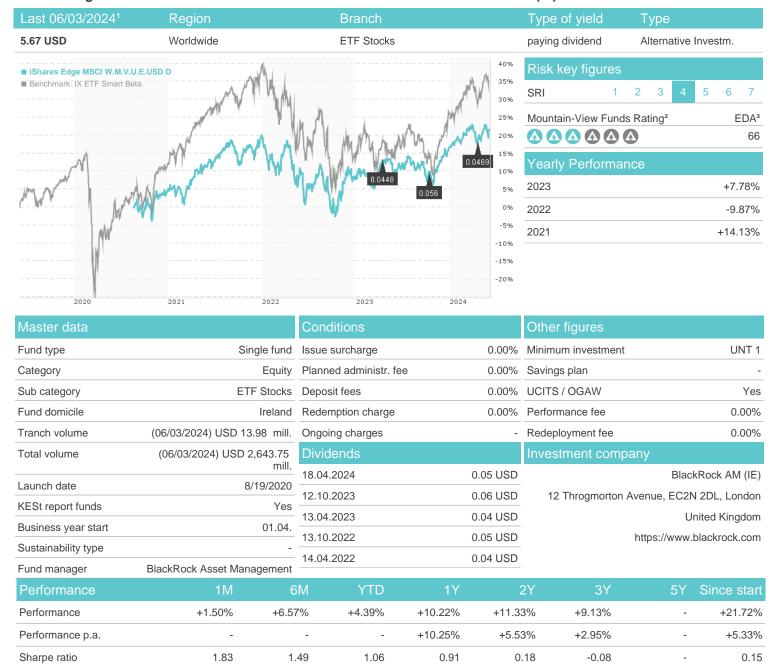




# iShares Edge MSCI W.M.V.U.E.USD D / IE00BMCZLJ20 / A2QA0W / BlackRock AM (IE)



#### Distribution permission

Volatility

Worst month

Best month

Maximum loss

Austria, Germany, Switzerland

8.38%

-2.98%

6.66%

-3.53%

2.67%

-4.52%

6.62%

-3.53%

2.67%

-4.52%

7.10%

-3.53%

5.74%

-6.98%

9.82%

-6.89%

6.09%

-12.82%

10.03%

-6.89%

6.09%

-18.82%

0.00%

0.00%

0.00%

0.00%

9.99%

-6.89%

7.01%

<sup>1</sup> Important note on update status: The displayed date refers exclusively to the calculation of the NAV.
2 The Mountain-View Data Fund Rating calculates a computative ranking for funds using yield, volatility and trend data. For more information visit MVD Funds Rating


<sup>3</sup> Displays the Ethical-Dynamical Ratio calculated according to standard criteria. The maximum value is 100. For more information visit EDA



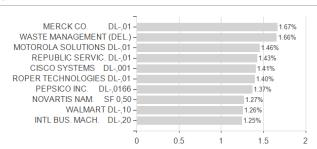


## iShares Edge MSCI W.M.V.U.E.USD D / IE00BMCZLJ20 / A2QA0W / BlackRock AM (IE)


#### Assessment Structure



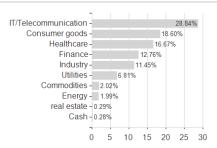
## Largest positions



Countries Branches Currencies



20



100

