



JPM Emerging Markets Local Currency Debt A (mth) - HKD / LU1086083588 / A2JCZ6 / JPMorgan AM (EU)

Last 06/03/2024 ¹	Region		Branch			Type of yield	Type	
5.00 HKD	Emerging Markets		Government Bond	ds		paying dividend	Fixed-Incon	ne Fund
■ JPM Emerging Markets Local (■ Benchmark: IX Anleihen Staaten			2023	000	12% 10% 8% 6% 6% 4% 2% 029 -2% -4% -6% -8% -10% -12% -14% -16% -18% -20% -22%	Risk key figures SRI 1 Mountain-View Funds A A A A A Yearly Performar 2023 2022 2021 2020 2019	Δ	5 6 7 EDA ³ 71 +13.41% -8.76% -7.51% +2.62% +11.80%
Master data	2021 2021	2	Conditions	2024		Other figures		
Fund type	Single fo	und	Issue surcharge		3.00%	Minimum investment	U	SD 35,000.00
Category		nds	Planned administr. fee		0.00%	Savings plan		-
Sub category	Government Bo	nds	Deposit fees		0.00%	UCITS / OGAW		Yes
Fund domicile	Luxembo	urg	Redemption charge		0.50%	Performance fee		0.00%
Tranch volume	(06/03/2024) USD 0.070 r	nill.	Ongoing charges		-	Redeployment fee		0.00%
Total volume	(06/03/2024) USD 1,254.	.73 nill.	Dividends			Investment comp	any	
Launch date	10/17/2014		08.05.2024 0.03 HKI		.03 HKD		JPMo	rgan AM (EU)
KESt report funds	No 01.07.		09.04.2024 0.03 HKI		.03 HKD	PO Box 275, 2012, Luxembourg Luxembourg https://www.jpmorganassetmanagement.de		, Luxembourg
Business year start			08.03.2024 0.03 HK					Luxembourg
Sustainability type					.03 HKD			anagement.de
Fund manager	Didier Lambert, Pierre-Yves Bare Julien A		09.01.2024	0.	.03 HKD			
Performance	1M		M YTD	1Y	2	2Y 3Y	5Y	Since start
Performance	+0.18%	-0.59	% -3.72%	+2.64%	+5.75	5% -5.86%	+2.89%	-6.64%
Performance p.a.	-			+2.65%	+2.83	3% -1.99%	+0.57%	-0.71%
Sharpe ratio	-0.31	-0.	78 -2.20	-0.15	-0.	12 -0.71	-0.36	-0.49
Volatility	5.35%	6.41	% 5.65%	7.60%	8.09	9% 8.11%	8.83%	9.19%
Worst month	-	-2.38	% -2.38%	-4.45%	-5.15	5% -5.15%	-12.41%	-12.41%
Best month	-	3.85	% 3.85%	5.88%	6.30	0% 6.30%	6.57%	8.69%
Maximum loss	-1.57%	-5.98	% -5.42%	-9.56%	-11.70	0% -22.25%	-23.86%	-

Austria, Germany, Switzerland

¹ Important note on update status: The displayed date refers exclusively to the calculation of the NAV.
2 The Mountain-View Data Fund Rating calculates a computative ranking for funds using yield, volatility and trend data. For more information visit MVD Funds Rating
3 Displays the Ethical-Dynamical Ratio calculated according to standard criteria. The maximum value is 100. For more information visit EDA

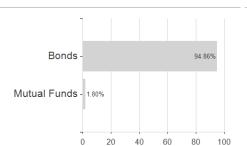




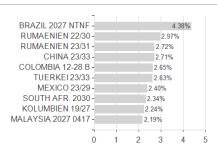
JPM Emerging Markets Local Currency Debt A (mth) - HKD / LU1086083588 / A2JCZ6 / JPMorgan AM (EU)

Assessment Structure

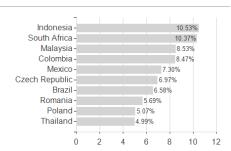




Largest positions



Countries



Issuer Duration Currencies

