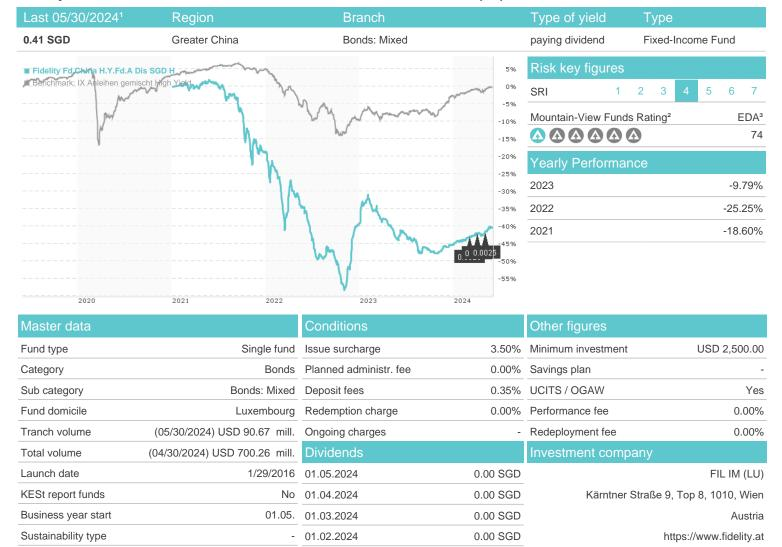




Fidelity Fd.China H.Y.Fd.A Dis SGD H / LU1345482076 / A3CXXD / FIL IM (LU)



_								
Performance	1M	6M	YTD	1Y	2Y	3Y	5Y	Since start
Performance	+2.99%	+9.56%	+8.76%	+5.44%	-8.83%	-41.16%	-	-40.30%
Performance p.a.	-	-	-	+5.43%	-4.51%	-16.21%	-	-14.07%
Sharpe ratio	8.32	3.69	4.14	0.25	-0.63	-1.43	-	-1.35
Volatility	4.73%	4.46%	4.60%	6.67%	13.22%	14.02%	0.00%	13.25%
Worst month	-	-0.02%	-0.02%	-6.59%	-17.82%	-17.82%	0.00%	-17.82%
Best month	-	4.14%	2.99%	4.14%	21.78%	21.78%	0.00%	21.78%
Maximum loss	-0.64%	-1.46%	-1.46%	-11.39%	-36.35%	-58.92%	0.00%	-

0.00 SGD

02.01.2024

Distribution permission

Fund manager

Austria, Germany, Switzerland, Luxembourg

Terrence Pang, Peter Khan, Tae Ho

¹ Important note on update status: The displayed date refers exclusively to the calculation of the NAV.
2 The Mountain-View Data Fund Rating calculates a computative ranking for funds using yield, volatility and trend data. For more information visit MVD Funds Rating

³ Displays the Ethical-Dynamical Ratio calculated according to standard criteria. The maximum value is 100. For more information visit EDA





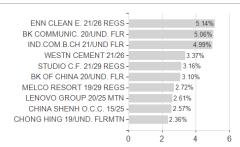
Fidelity Fd.China H.Y.Fd.A Dis SGD H / LU1345482076 / A3CXXD / FIL IM (LU)

Assessment Structure

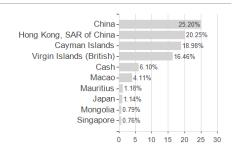
Mutual Funds - 2.09%

Assets Bonds - 91.81% Cash - 6.10%

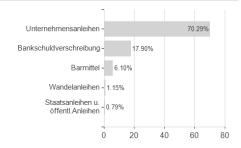
Largest positions



Countries



Issuer

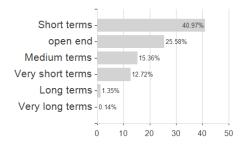


40

80

100





Currencies

