



Deka-Absolute Return Defensiv / DE000DK0LMT4 / DK0LMT / Deka Investment

Last 05/22/2024 ¹	Region		Branch			Type of yield	Туре	
102.20 EUR	Worldwide		Mixed Fund/Foo	cus Bonds		paying dividend	Mixed Fund	
■ Deka-Absolute Return Defens ■ Benchmark: IX wischfonds anle	oihenorient. EUR 0.23	222	0.05	2024	5% 4% 3% 2% 196 096 -196 -296 -396 -496 -596 -696 -796 -896 -996	Risk key figures SRI 1 Mountain-View Fur A A A A Yearly Performs 2023 2022 2021 2020 2019	2 3 4 ads Rating ²	5 6 7 EDA ³ 78 +5.71% -3.12% -0.16% -0.32% +0.25%
Master data			Conditions			Other figures		
Fund type	Single		Issue surcharge		0.00%		nt	UNT 0
Category	Mixed F	und	Planned administr. fee		0.00%	Savings plan		-
Sub category	Mixed Fund/Focus Bo	onds	Deposit fees		0.00%	UCITS / OGAW		Yes
Fund domicile	Germ	nany	Redemption charge		0.00%	Performance fee		0.00%
Tranch volume	(05/22/2024) EUR 23.71	mill.	Ongoing charges		-	Redeployment fee		0.00%
Total volume		-	Dividends			Investment com	npany	
Launch date	1/2/2	2019	15.12.2023		0.50 EUR		De	ka Investment
KESt report funds		No	16.12.2022		0.05 EUR	Mainzer Landstr	asse 16, 60325,	
Business year start	01	1.11.	17.12.2021		0.23 EUR	_		Main
Sustainability type		-	18.12.2020		0.74 EUR	_	h tto o d	Germany
Fund manager							nttps://	/www.deka.de
Performance	1M	61	M YTD	1Y		2Y 3Y	5Y	Since start
Performance	+0.44%	+3.959	% +1.56%	+5.64%	+6.3	66% +4.54%	+3.18%	+3.77%
Performance p.a.	-			+5.62%	+3.1	3% +1.49%	+0.63%	+0.69%
Sharpe ratio	0.54	1.4	0.09	0.52	-(0.25 -0.99	-1.47	-1.49

Germany

Worst month Best month

Maximum loss

Volatility

3.15%

-0.48%

3.06%

-0.56%

3.28%

-0.73%

2.98%

-0.56%

1.84%

-0.73%

3.46%

-0.59%

3.28%

-2.07%

2.76%

-0.72%

3.28%

-2.35%

2.36%

-0.72%

3.28%

-3.40%

2.17%

-2.27%

3.28%

-4.67%

2.11%

-2.27%

3.28%

¹ Important note on update status: The displayed date refers exclusively to the calculation of the NAV.
2 The Mountain-View Data Fund Rating calculates a computative ranking for funds using yield, volatility and trend data. For more information visit MVD Funds Rating

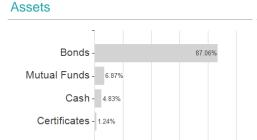
³ Displays the Ethical-Dynamical Ratio calculated according to standard criteria. The maximum value is 100. For more information visit EDA





Deka-Absolute Return Defensiv / DE000DK0LMT4 / DK0LMT / Deka Investment

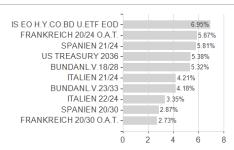
Assessment Structure



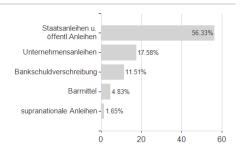
Countries



Largest positions



Issuer

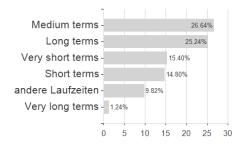


40

80

100





Currencies

