



Allianz Invest Nachhaltigkeit Ak. Gl. T / AT0000A0AZW1 / 0A0AZW / Allianz Invest KAG

Last 05/15/2024 ¹	Region		Branch			Type of yield	Туре	
349.58 EUR	Worldwide	Worldwide		Mixed Sectors		reinvestment Equity Fund		d
■ Allianz Invest Nachhaltigke ■ Benchmark: IX Aktien Welt E		2.8112		My /	70% 65% 60% 55% 50% 45% 40% 35% 20% 15% 10% -5% -10% -15% -20%	Risk key figures SRI Mountain-View Fur A A A A Yearly Perform 2023 2022 2021 2020 2019	2 3 4 nds Rating²	5 6 7 EDA ³ 70 +23.33% -20.99% +33.00% +5.13% +35.67%
2020	2021	2022	2023	202	4			
Master data			Conditions			Other figures		
Fund type	Single fund				5.00%			
Category	Equity		Planned administr. fee 0.00%					
Sub category	Mixed Sectors				0.00%	UCITS / OGAW		Yes
Fund domicile	(05/45/0004) EUD 004	Austria				Performance fee		0.00%
Tranch volume		(05/15/2024) EUR 221.42 mill.		Ongoing charges				0.00%
Total volume		(05/15/2024) EUR 222.51 mill.		Dividends		Investment con		
Launch date	9	9/15/2008		01.02.2022 2.81 EUR 01.02.2021 0.07 EUR		Allianz Invest KA		
KESt report funds Business year start				16.11.2020 2.67 EU		-		
Sustainability type	Ethics	Ethics/ecology				https://www.allianzinvest.a		
Fund manager			15.11.2018		1.99 EUR 1.71 EUR	nups.//www.amanzinvest.at		
Performance	1M		M YTD	1Y		2Y 3Y	5Y	Since start
Performance	+1.21%	+19.06	5% +10.25%	+24.51%	+29.2	5% +30.90%	+73.19%	+290.64%
Performance p.a.	-			+24.43%	+13.6	9% +9.40%	+11.60%	+9.08%
Sharpe ratio	1.01	3.	86 2.51	1.79	0	.63 0.34	0.41	0.32
Volatility	11.87%	9.94	1% 10.61%	11.53%	15.7	8% 16.19%	18.83%	16.42%
Worst month	-	-1.42	2% -1.42%	-5.28%	-9.1	1% -10.64%	-12.62%	-12.62%
Best month	-	9.24	1% 5.97%	9.24%	10.3	6% 10.36%	12.46%	12.46%
Maximum loss	-3.28%	-4.50	0% -4.50%	-9.82%	-17.0	2% -25.36%	-32.44%	-

Austria


¹ Important note on update status: The displayed date refers exclusively to the calculation of the NAV.
2 The Mountain-View Data Fund Rating calculates a computative ranking for funds using yield, volatility and trend data. For more information visit MVD Funds Rating
3 Displays the Ethical-Dynamical Ratio calculated according to standard criteria. The maximum value is 100. For more information visit EDA



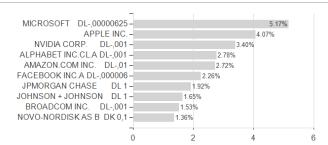


Allianz Invest Nachhaltigkeit Ak. Gl. T / AT0000A0AZW1 / 0A0AZW / Allianz Invest KAG

Assessment Structure



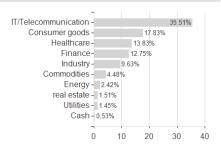
Largest positions



Countries Branches Currencies



20



100

