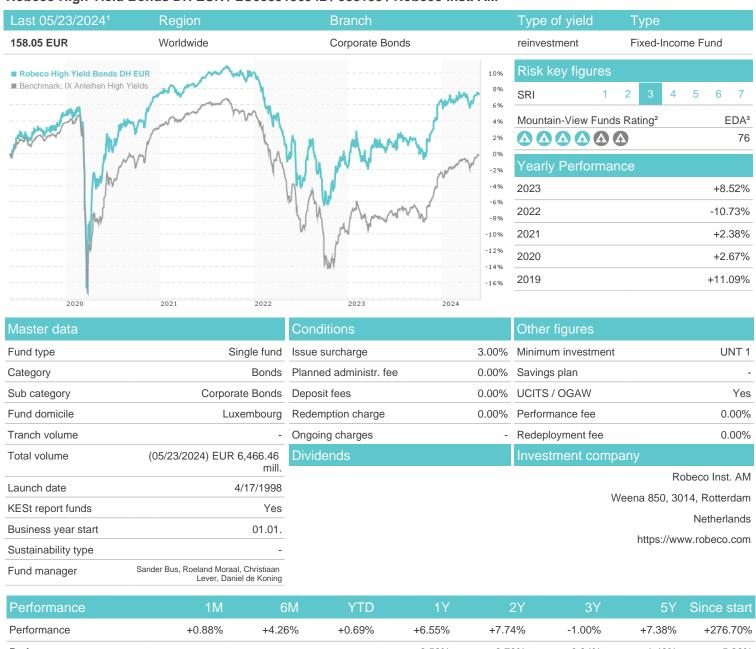




Robeco High Yield Bonds DH EUR / LU0085136942 / 988158 / Robeco Inst. AM



Performance	1M	6M	YTD	1Y	2Y	3Y	5Y	Since start
Performance	+0.88%	+4.26%	+0.69%	+6.55%	+7.74%	-1.00%	+7.38%	+276.70%
Performance p.a.	-	-	-	+6.53%	+3.79%	-0.34%	+1.43%	+5.26%
Sharpe ratio	2.85	1.34	-0.57	0.65	0.00	-0.76	-0.32	0.15
Volatility	2.61%	3.85%	3.54%	4.18%	6.23%	5.49%	7.57%	9.56%
Worst month	-	-1.02%	-1.02%	-1.11%	-6.33%	-6.33%	-10.98%	-24.39%
Best month	-	4.15%	2.40%	4.15%	5.01%	5.01%	5.78%	12.19%
Maximum loss	-0.33%	-1.81%	-1.81%	-3.15%	-8.45%	-15.54%	-21.86%	-

Distribution permission

Austria, Germany, Switzerland, United Kingdom, Luxembourg

¹ Important note on update status: The displayed date refers exclusively to the calculation of the NAV.

¹ important note on update status: The displayed date refers exclusively to the calculation of the NAV.

2 The Mountain-View Data Fund Rating calculates a computative ranking for funds using yield, volatility and trend data. For more information visit MVD Funds Rating





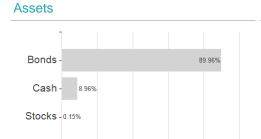
Robeco High Yield Bonds DH EUR / LU0085136942 / 988158 / Robeco Inst. AM

3 Displays the Ethical-Dynamical Ratio calculated according to standard criteria. The maximum value is 100. For more information visit EDA

Assessment Structure

0

20




40

60

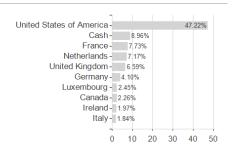
80

100

Largest positions



Countries



Issuer Duration Currencies

