



Swisscanto (LU) Portfolio Fund Sustainable Balance (CHF) AA / LU0136171393 / 811427 / Swisscanto AM Int.

Last 05/30/20241	Region		Branch			Type of yield	Type	
212.18 CHF	Worldwide		Mixed Fund/Balanced			paying dividend Mixed Fund		
■ Swisscanto (LU) Portfolio 8 ■ Benchmark: IX NI Mischfond	474 7 4	2022	0.25	2024	30% 28% 26% 24% 22% 30% 18% 16% 14% 12% 6% 6% 6% 6% 6% 6% 6% 6% 6% 6% 10% -10% -12%	Risk key figures SRI 1 Mountain-View Fund A A A A Yearly Performa 2023 2022 2021 2020 2019	Δ	5 6 7 EDA ³ 76 +3.95% -15.93% +9.55% +9.57% +13.11%
Master data			Conditions			Other figures		
Fund type	Sing	le fund	Issue surcharge		3.00%	Minimum investment		UNT 0
Category	Mixed Fund		Planned administr. fee 0.00%			Savings plan -		
Sub category	Mixed Fund/Balanced		Deposit fees 0.00%			UCITS / OGAW Yes		
Fund domicile	Luxembourg		Redemption charge 0.00%			Performance fee 0.00%		
Tranch volume	(05/30/2024) CHF 169.91 mill.		Ongoing charges -			Redeployment fee 0.00%		0.00%
Total volume	(05/30/2024) CHF 324.3	39 mill.	Dividends			Investment comp	oany	
Launch date	12	3/2001	18.07.2023	(0.25 CHF		Swis	scanto AM Int.
KESt report funds			19.07.2022 0.25 CHF		Rue de Bitbourg 19, 1273, Luxembourg Luxembourg https://www.swisscanto.lu			
Business year start	01.04.		13.07.2021 0.35 CHF					
Sustainability type	Ethics/ecology							
Fund manager	Zürcher Kantor	albank	16.07.2019	(0.95 CHF			
Performance	1M	6	M YTD	1Y	;	2Y 3Y	5Y	Since start
Performance	+2.01%	+8.14	+6.24%	+6.76%	+2.4	8% -3.46%	+18.16%	+59.57%
Performance p.a.	-			+6.74%	+1.2	3% -1.17%	+3.39%	+2.10%
Sharpe ratio	4.84	2.	74 2.47	0.57	-0	.41 -0.77	-0.05	-0.19
Volatility	4.89%	4.86	4.99%	5.22%	6.3	0% 6.48%	7.96%	8.89%
Worst month	-	-1.33	3% -1.33%	-2.81%	-5.2	2% -5.22%	-9.29%	-11.77%
Best month	-	3.06	5% 2.65%	3.06%	4.0	7% 4.07%	6.64%	6.64%
Maximum loss	-1.15%	-2.63	-2.63%	-5.86%	-9.4	3% -19.22%	-20.04%	-

Austria, Germany, Switzerland, Luxembourg

¹ Important note on update status: The displayed date refers exclusively to the calculation of the NAV.
2 The Mountain-View Data Fund Rating calculates a computative ranking for funds using yield, volatility and trend data. For more information visit MVD Funds Rating
3 Displays the Ethical-Dynamical Ratio calculated according to standard criteria. The maximum value is 100. For more information visit EDA





Swisscanto (LU) Portfolio Fund Sustainable Balance (CHF) AA / LU0136171393 / 811427 / Swisscanto AM Int.

Investment strategy

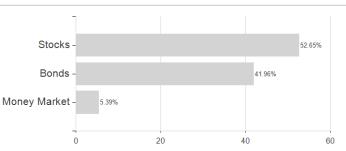
With regard to portfolio composition, the selection of stocks and the associated weightings are focused on companies from the tailored benchmark index. The portfolio composition may deviate considerably from this benchmark index. The composition is set out in the sales prospectus. The investment policy is to outperform the benchmark index. The Asset Manager may at any time deviate - significantly or insignificantly, positively or negatively - from the benchmark index by actively overweighting or underweighting individual securities and sectors based on market conditions and risk assessments.

Investment goa

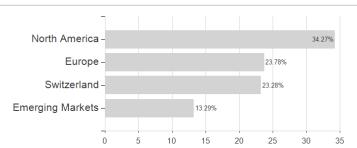
The investment objective is to preserve the capital on a long-term basis and to generate an adequate return in CHF by investing in bonds and shares worldwide that are compatible with the Sustainable approach. The fund invests in shares, bonds and money market instruments. The equities portion is between 25% and 65%. Up to 50% of the investments can be made indirectly (via target funds). The target funds are selected in accordance with the requirements set out in the prospectus. The fund is classified under Art. 9 SFDR. The securities are selected on a discretionary basis using a consistent investment process (active management).



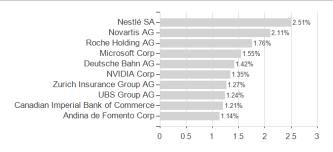




Countries



Largest positions



Currencies

