



-31.67%

## SQUAD - VALUE - A / LU0199057307 / A0B7ZX / Axxion

| Last 05/28/2024 <sup>1</sup>                     | Region                  |           | Branch                                 |       |   | Type of yield  | Type            |  |  |
|--|-------------------------|-----------|--|-------|---|--|-----------------|--|--|
| 589.30 EUR                                       | Europe                  |           | Mixed Fund/Focus Equity                |       |   | paying dividend  | Mixed Fund      | Mixed Fund   |  |
| ■ SQUAD - VALUE - A ■ Benchmark: IX Mischfonds a | aktienorientiert EUR    |           |  | man M | 40%<br>35%<br>30%<br>25%<br>20%<br>15%<br>10%<br>5%<br>-10%<br>-15%<br>-20% | Risk key figures SRI 1  Mountain-View Fund AAAA  Yearly Performat 2023 2022 2021 2020 2019 | <b>A</b>        | 5 6 7  EDA  83  +13.34%  -14.24%  +18.64%  +4.27%  +18.82% |  |
| 2020   | 2021                    | 2022      | 2023                                   | 2024  |   | Oth or figures   |                 |  |  |
| Master data                                      | Cin al                  | a. 6a. al | Conditions                             |       | F 000/  | Other figures  |                 | EUD 50.00  |  |
| Fund type  Category                              |                         | e fund    | Issue surcharge Planned administr. fee |       | 5.00%<br>0.00%  | Minimum investment Savings plan  |                 | EUR 50.00  |  |
| Sub category                                     | Mixed Fund/Focus Equity |           |  |       | 0.06%   | UCITS / OGAW   |                 | Yes  |  |
| Fund domicile                                    | Luxembourg              |           |  |       | 0.00%   |  |                 | 10.00%   |  |
| Franch volume                                    | (05/28/2024) EUR 49.90  |           | Ongoing charges                        |       | -   | Redeployment fee   |                 | 0.00%  |  |
| Γotal volume                                     | (05/28/2024) EUR 171.73 |           | Dividends                              |       |   | Investment comp  | pany            |  |  |
| aunch date                                       | 9/29                    | 9/2004    |  |       |   |  |                 | Axxio  |  |
| KESt report funds                                |                         | Yes       |  |       |   | 15, rue de Flax  | weiler, 6776, G | Grevenmache  |  |
| Business year start                              |                         | 01.01.    |  |       |   |  |                 | Luxembourg   |  |
| Sustainability type                              |                         |           |  |       |   |  | https://v       | www.axxion.lu  |  |
| Fund manager                                     |                         | -         |  |       |   |  |                 |  |  |
| Performance                                      | 1M                      | 6         | M YTD ·                                | 1Y    |   | 2Y 3Y  | 5Y              | Since star   |  |
| Performance                                      | +2.67%                  | +8.91     | % +5.89% +8.7                          | 1%    | +11.29  | 9% +8.44%  | +40.57%         | +488.59%   |  |
| Performance p.a.                                 | -                       |           | +8.73                                  | 3%    | +5.50   | 0% +2.74%  | +7.04%          | +9.43%   |  |
| Sharpe ratio                                     | 11.51                   | 3.        | 69 2.85 0                              | .97   | 0   | 24 -0.13   | 0.29            | 0.5  |  |
| Volatility                                       | 3.09%                   | 4.06      | 5% 4.02% 5.09                          | 9%    | 7.1   | 8.46%  | 11.17%          | 9.93%  |  |
| Worst month                                      | -                       | 0.07      | 7% 0.07% -2.1°                         | 7%    | -8.30   | 0% -8.30%  | -20.43%         | -20.43%  |  |
| Best month                                       | -                       | 4.94      | 2.68% 4.9                              | 4%    | 5.3   | 5% 5.35%   | 17.27%          | 17.27%   |  |
|  | 0.240/                  | 4.00      | 4 2007                                 |       | 40.7  | 70/ 20 240/  | 04.070/         |  |  |

Maximum loss

Austria, Germany, Luxembourg

-0.34%

-1.26%

-1.26%

-6.65%

-13.75%

-20.31%

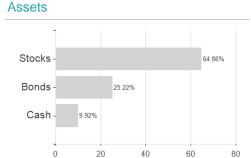
<sup>1</sup> Important note on update status: The displayed date refers exclusively to the calculation of the NAV.
2 The Mountain-View Data Fund Rating calculates a computative ranking for funds using yield, volatility and trend data. For more information visit MVD Funds Rating
3 Displays the Ethical-Dynamical Ratio calculated according to standard criteria. The maximum value is 100. For more information visit EDA



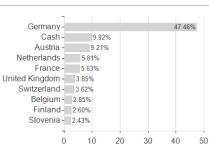


## SQUAD - VALUE - A / LU0199057307 / A0B7ZX / Axxion

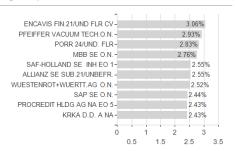
#### Assessment Structure







# Largest positions



Issuer Duration Currencies

