



Pictet - Japanese Equity Opportunities - P EUR / LU0255979402 / A0J4DH / Pictet AM (EU)

Last 05/30/20241	Country	Country Branch				Type of yield	Туре	
112.14 EUR	Japan	Mixed Sectors				reinvestment Equity Fund		
■ Pictet ~ Japanese Equity Oppor ■ Benchmark: IX Aktien Japan EUR					60% 55% 50% 45% 40% 35% 25% 20% 15% 0% -5% -10% -15%	Risk key figures SRI 1 Mountain-View Funds A A A A Yearly Performar 2023 2022 2021 2020 2019	A	5 6 7 EDA ³ 77 +15.28% -14.89% +13.04% +7.25% +21.59%
2020	2021	2022	2023	2024				
Master data			Conditions			Other figures		
Fund type	Sin	gle fund	Issue surcharge		5.00%	Minimum investment		UNT 0
Category		Equity	Planned administr. fee		0.00%	Savings plan		-
Sub category	Mixed Sectors		Deposit fees		0.05%	UCITS / OGAW		Yes
Fund domicile	Luxembourg		Redemption charge		1.00%	Performance fee		0.00%
Tranch volume	(05/30/2024) JPY 97.18 mill.		Ongoing charges		-	Redeployment fee		0.00%
Total volume	(05/30/2024) JPY 307,824.48 mill.		Dividends			Investment comp	any	
Launch date	6/	15/2006					Р	ictet AM (EU)
KESt report funds	Yes					6B, rue du Fo	rt Niedergruer	newald, 2226, Luxemburg
Business year start		01.10.						Luxembourg
Sustainability type		-					www.am.picte	et/de/germany
Fund manager	Adrian Hickey							
Performance	1M	6	M YTD	1Y	2	2Y 3Y	5Y	Since start
Performance	-0.88%	+9.15	% +5.41%	+11.43%	+14.0	7% +13.34%	+44.58%	+112.27%
Performance p.a.	-			+11.39%	+6.79	9% +4.26%	+7.65%	+4.28%
Sharpe ratio	-1.42	1.	19 0.75	0.54	0	.21 0.03	0.24	0.03
Volatility	9.84%	13.06	% 13.65%	14.20%	14.4	1% 14.76%	15.86%	18.55%
Worst month	-	-3.74	% -3.74%	-4.08%	-7.0	3% -7.03%	-9.29%	-11.43%
Best month	-	5.49	% 3.72%	5.49%	8.9	5% 8.95%	10.55%	13.26%
Maximum loss	-2.48%	-6.72	% -6.72%	-10.13%	-12.9	9% -22.41%	-30.37%	-

Austria, Germany, Switzerland, United Kingdom, Luxembourg

¹ Important note on update status: The displayed date refers exclusively to the calculation of the NAV.
2 The Mountain-View Data Fund Rating calculates a computative ranking for funds using yield, volatility and trend data. For more information visit MVD Funds Rating

³ Displays the Ethical-Dynamical Ratio calculated according to standard criteria. The maximum value is 100. For more information visit EDA





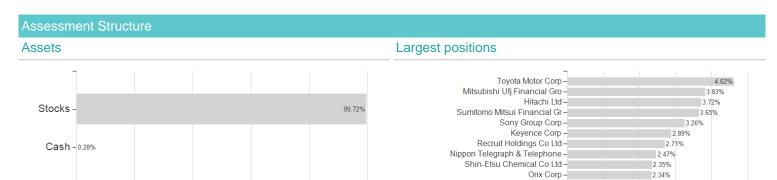
Pictet - Japanese Equity Opportunities - P EUR / LU0255979402 / A0J4DH / Pictet AM (EU)

Investment goal

0

20

The sub-fund invests at least two-thirds of its total assets in the shares of companies whose main business and/or registered office is in Japan. The sub-fund seeks to grow the capital invested by optimising the alpha-generating potential with a 130/30 management approach, i.e. by combining a long strategy on 130% of total assets with a short strategy on 30%. Net exposure is maintained at 100%.

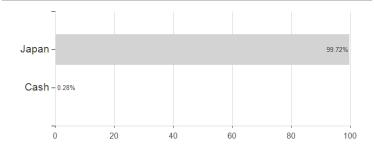


100

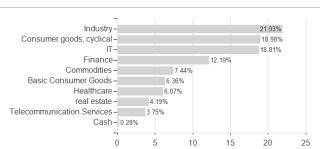


60

80



40



0