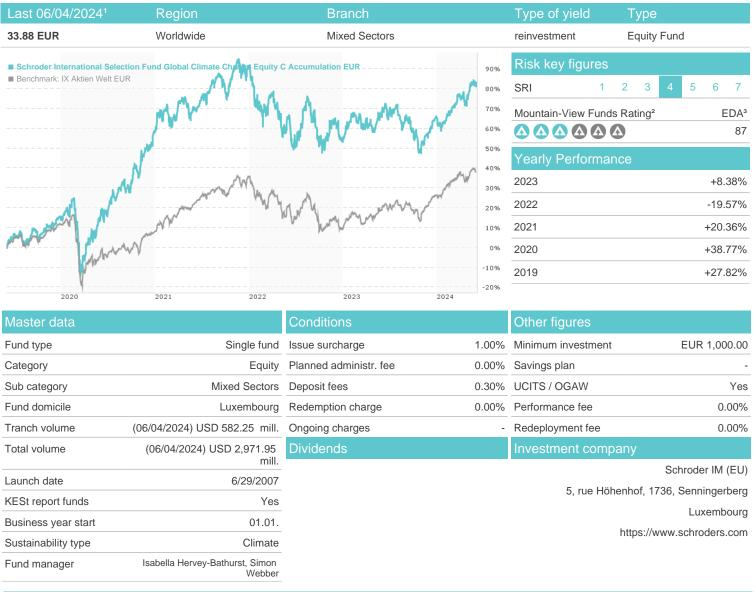




## Schroder International Selection Fund Global Climate Change Equity C Accumulation EUR / LU0302447452 /



Performance	1M	6M	YTD	1Y	2Y	3Y	5Y	Since start
Performance	+1.50%	+14.36%	+9.08%	+6.38%	+8.66%	+6.87%	+81.30%	+238.85%
Performance p.a.	-	-	-	+6.38%	+4.24%	+2.24%	+12.62%	+7.47%
Sharpe ratio	1.51	2.67	1.81	0.23	0.03	-0.10	0.50	0.21
Volatility	11.20%	10.15%	10.52%	11.38%	14.62%	15.61%	17.78%	17.53%
Worst month	-	-1.67%	-1.67%	-7.68%	-9.14%	-9.16%	-11.69%	-16.85%
Best month	-	5.04%	5.04%	7.08%	12.22%	12.22%	12.53%	16.30%
Maximum loss	-1.59%	-4.28%	-3.81%	-14.37%	-16.17%	-24.18%	-31.04%	-

Austria, Germany, Switzerland, United Kingdom


<sup>1</sup> Important note on update status: The displayed date refers exclusively to the calculation of the NAV.
2 The Mountain-View Data Fund Rating calculates a computative ranking for funds using yield, volatility and trend data. For more information visit MVD Funds Rating



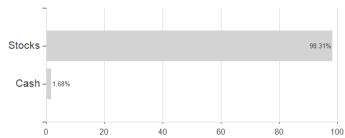


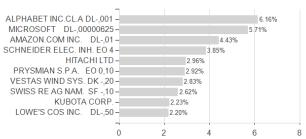
## Schroder International Selection Fund Global Climate Change Equity C Accumulation EUR / LU0302447452 /

3 Displays the Ethical-Dynamical Ratio calculated according to standard criteria. The maximum value is 100. For more information visit EDA









Countries **Branches** Currencies

