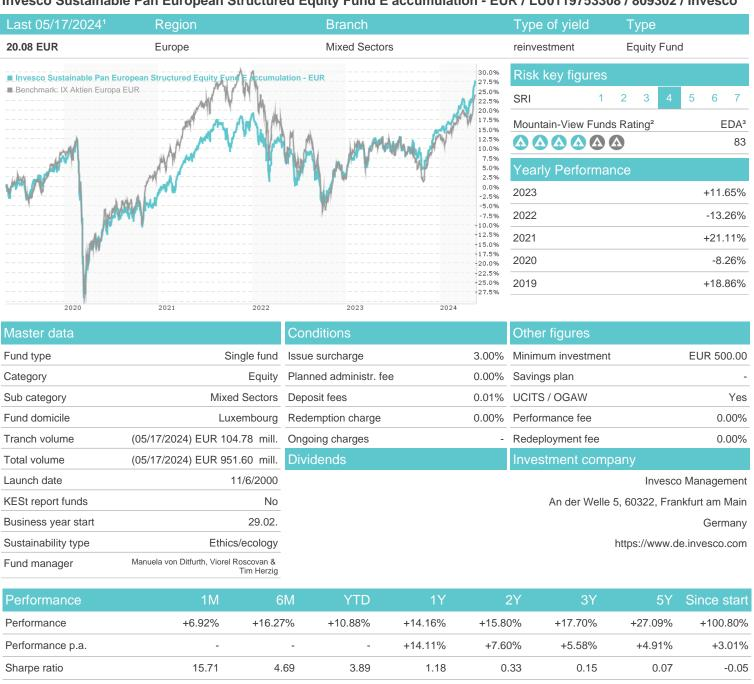




### Invesco Sustainable Pan European Structured Equity Fund E accumulation - EUR / LU0119753308 / 809302 / Invesco



Performance	1M	6M	YTD	1Y	2Y	3Y	5Y	Since start
Performance	+6.92%	+16.27%	+10.88%	+14.16%	+15.80%	+17.70%	+27.09%	+100.80%
Performance p.a.	-	-	-	+14.11%	+7.60%	+5.58%	+4.91%	+3.01%
Sharpe ratio	15.71	4.69	3.89	1.18	0.33	0.15	0.07	-0.05
Volatility	7.76%	6.77%	7.22%	8.76%	11.60%	12.09%	15.50%	16.76%
Worst month	-	-0.21%	-0.21%	-3.88%	-7.81%	-7.81%	-17.35%	-17.37%
Best month	-	5.60%	3.77%	5.60%	6.92%	6.92%	7.73%	10.69%
Maximum loss	-0.73%	-3.66%	-3.66%	-7.57%	-13.26%	-20.04%	-36.81%	-

Austria, Germany, Switzerland, Luxembourg

<sup>1</sup> Important note on update status: The displayed date refers exclusively to the calculation of the NAV.

<sup>2</sup> The Mountain-View Data Fund Rating calculates a computative ranking for funds using yield, volatility and trend data. For more information visit MVD Funds Rating

<sup>3</sup> Displays the Ethical-Dynamical Ratio calculated according to standard criteria. The maximum value is 100. For more information visit EDA



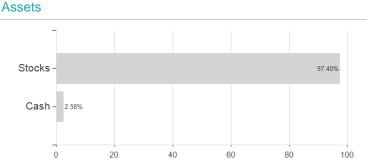


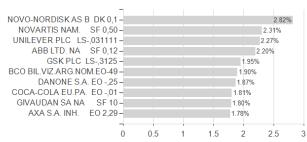
## Invesco Sustainable Pan European Structured Equity Fund E accumulation - EUR / LU0119753308 / 809302 / Invesco

#### Assessment Structure



# Largest positions





Countries Branches Currencies

