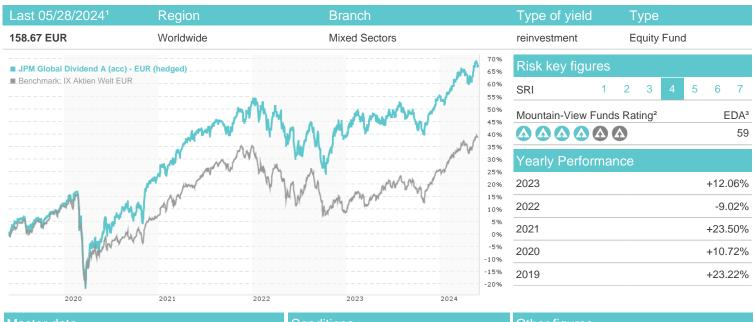




## JPM Global Dividend A (acc) - EUR (hedged) / LU0329202419 / A0M6Z5 / JPMorgan AM (EU)



	С
Single fund	ls
Equity	PI
Mixed Sectors	D
Luxembourg	Re
(05/28/2024) USD 174.90 mill.	0
(05/28/2024) USD 4,636.41 mill.	D
11/28/2007	
Yes	
01.01.	
-	
Helge Skibeli, Sam Witherow, Michael Rossi	
	Equity  Mixed Sectors  Luxembourg  (05/28/2024) USD 174.90 mill.  (05/28/2024) USD 4,636.41 mill.  11/28/2007  Yes  01.01.  Helge Skibeli, Sam Witherow,

Conditions		Other figures
Issue surcharge	5.00%	Minimum investment
Planned administr. fee	0.00%	Savings plan
Deposit fees	0.00%	UCITS / OGAW
Redemption charge	0.50%	Performance fee
Ongoing charges	-	Redeployment fee
Dividends		Investment comp

JPMorgan AM (EU)

USD 35,000.00

Yes

0.00%

0.00%

PO Box 275, 2012, Luxembourg

Luxembourg

https://www.jpmorganassetmanagement.de

Performance	1M	6M	YTD	1Y	2Y	3Y	5Y	Since start
Performance	+2.79%	+12.67%	+7.52%	+14.81%	+17.64%	+18.47%	+64.49%	+134.20%
Performance p.a.	-	-	-	+14.86%	+8.49%	+5.81%	+10.45%	+5.29%
Sharpe ratio	4.84	2.85	1.87	1.28	0.37	0.15	0.42	0.09
Volatility	7.77%	8.19%	8.51%	8.65%	12.55%	13.05%	15.83%	15.71%
Worst month	-	-1.96%	-1.96%	-2.94%	-7.70%	-7.70%	-11.57%	-11.65%
Best month	-	5.86%	4.43%	5.86%	6.47%	6.47%	15.47%	15.47%
Maximum loss	-1.18%	-3.65%	-3.65%	-8.52%	-14.59%	-19.64%	-33.14%	-

Austria, Germany, Switzerland, United Kingdom, Luxembourg

<sup>1</sup> Important note on update status: The displayed date refers exclusively to the calculation of the NAV.
2 The Mountain-View Data Fund Rating calculates a computative ranking for funds using yield, volatility and trend data. For more information visit MVD Funds Rating





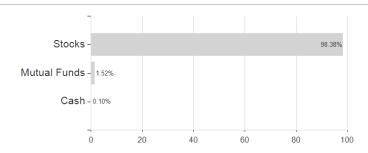
## JPM Global Dividend A (acc) - EUR (hedged) / LU0329202419 / A0M6Z5 / JPMorgan AM (EU)

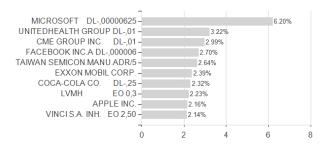
3 Displays the Ethical-Dynamical Ratio calculated according to standard criteria. The maximum value is 100. For more information visit EDA





## Largest positions





Countries Branches Currencies



