



ACATIS Fair Value Aktien Global CHF P / LI0123466802 / A1H70D / IFM Indep. Fund M.

Last 05/29/2024 ¹	Region		Branch			Type of yield	Туре	
130.80 CHF	Worldwide		Mixed Sectors		paying dividend Equity Fund		d	
■ ACATIS Fair Value Aktien Gi ■ Benchmark:	lobal CHF P	2022	2023	2024	45% 40% 35% 30% 25% 20% 15% 10% 5% -10% -15% -20% -25%	Risk key figures SRI 1 Mountain-View Func A A A A Yearly Performa 2023 2022 2021 2020 2019	A	5 6 7 EDA ³ 88 +13.27% -32.88% +14.49% +14.06% +15.36%
Master data			Conditions			Other figures		
Fund type	Sing	gle fund	Issue surcharge		5.00%	Minimum investmen	t	UNT 0
Category		Equity	Planned administr. fee		0.00%	Savings plan		-
Sub category	Mixed Sectors		Deposit fees		0.09% UCITS / OGAW		Yes	
Fund domicile	Liechtenstein		Redemption charge	0.00%		Performance fee		15.00%
Tranch volume	-		Ongoing charges	-		Redeployment fee		0.00%
Total volume	(05/29/2024) EUR 55.4	44 mill.	Dividends			Investment com	pany	
Launch date	2/22/2011		23.04.2024 2.00 CHI		2.00 CHF		IFM I	ndep. Fund M.
KESt report funds	Yes		26.04.2023 2.0		2.00 CHF	Landstrasse 30, 9490, Schaa		9490, Schaan
Business year start	01.01.		20.04.2022	2.00 CHF		Liechtenstei		Liechtenstein
Sustainability type	Ethics/ecology		27.04.2021	2.00 CHF			htt	ps://www.ifm.li
Fund manager	ACATIS Inve	estment	27.04.2020		1.00 CHF			
Performance	1M	6	M YTD	1Y		2Y 3Y	5Y	Since start
Performance	+4.17%	+13.11	% +8.12%	+15.63%	+8.2	8% -10.85%	+16.76%	+44.86%
Performance p.a.	-			+15.63%	+4.0	6% -3.76%	+3.14%	+2.83%
Sharpe ratio	6.40	2.	76 1.90	1.20	0	.02 -0.45	-0.03	-0.06
Volatility	9.48%	8.83	9.25%	9.91%	15.6	0% 16.89%	18.57%	15.03%
Worst month	-	-3.99	9% -3.99%	-5.76%	-11.9	2% -12.49%	-14.19%	-14.19%
Best month	-	8.84	4.36%	8.84%	8.8	4% 8.84%	11.02%	11.02%
Maximum loss	-2.14%	-6.31	% -6.31%	-11.80%	-20.2	4% -40.02%	-40.02%	-


Austria, Germany, Switzerland

¹ Important note on update status: The displayed date refers exclusively to the calculation of the NAV.
2 The Mountain-View Data Fund Rating calculates a computative ranking for funds using yield, volatility and trend data. For more information visit MVD Funds Rating
3 Displays the Ethical-Dynamical Ratio calculated according to standard criteria. The maximum value is 100. For more information visit EDA



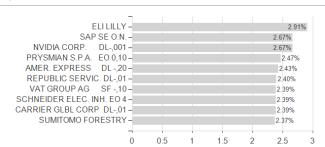


ACATIS Fair Value Aktien Global CHF P / LI0123466802 / A1H70D / IFM Indep. Fund M.



40

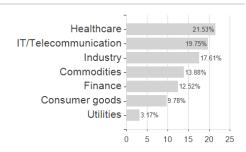
Largest positions



Countries Currencies **Branches**



20



100

