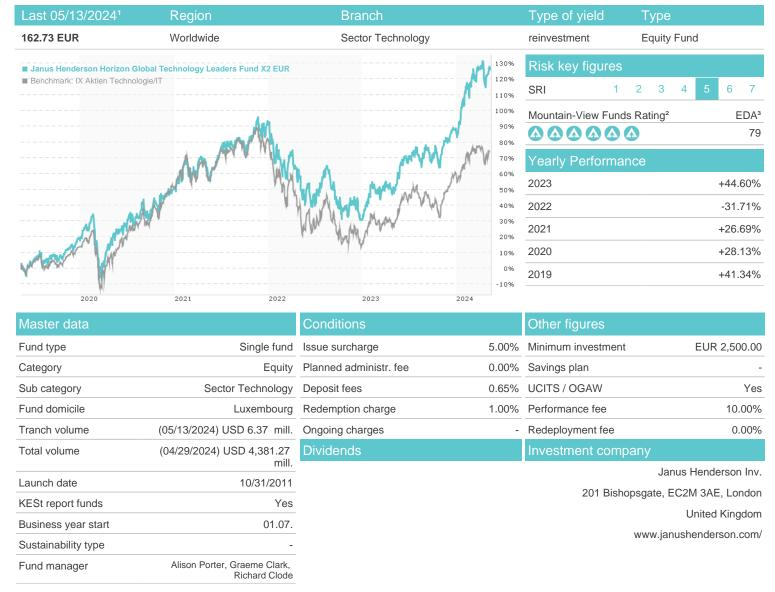




Janus Henderson Horizon Global Technology Leaders Fund X2 EUR / LU0572954062 / A1JKTM / Janus Henderson



Performance	1M	6M	YTD	1Y	2Y	3Y	5Y	Since start
Performance	-2.05%	+26.88%	+19.79%	+47.83%	+50.91%	+43.60%	+126.30%	+602.63%
Performance p.a.	-	-	-	+47.99%	+22.81%	+12.82%	+17.72%	+16.82%
Sharpe ratio	-1.25	3.31	3.10	2.57	0.90	0.43	0.63	0.69
Volatility	22.05%	17.47%	19.63%	17.25%	21.08%	21.16%	22.03%	18.95%
Worst month	-	-2.06%	-2.06%	-3.69%	-10.44%	-10.44%	-10.44%	-10.44%
Best month	-	9.93%	7.52%	11.30%	13.04%	13.04%	13.88%	13.88%
Maximum loss	-7.02%	-7.16%	-7.16%	-8.00%	-20.87%	-33.38%	-33.38%	-

Austria, Germany, Switzerland, United Kingdom

¹ Important note on update status: The displayed date refers exclusively to the calculation of the NAV.
2 The Mountain-View Data Fund Rating calculates a computative ranking for funds using yield, volatility and trend data. For more information visit MVD Funds Rating





Janus Henderson Horizon Global Technology Leaders Fund X2 EUR / LU0572954062 / A1JKTM / Janus Henderson

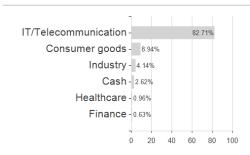
3 Displays the Ethical-Dynamical Ratio calculated according to standard criteria. The maximum value is 100. For more information visit EDA

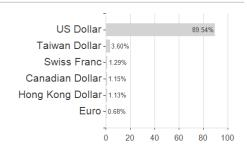
Branches





Countries





Currencies