



# JPM-Aggregate Bond Fd.C(dist)GBP H / LU0872748966 / A1KA4S / JPMorgan AM (EU)

Last 04/17/20241	Region		Branch			Type of yield	Туре	
62.99 GBP	Worldwide		Bonds: Mixed		paying dividend Fixed-Income Fund		ne Fund	
■ JPM-Aggregate Bond Fd.C(c ■ Benchmark: IX Anleihen gemi	700	Market State of the State of th		\\\\\\\\\\\\\\\\\\\\\\\\\\\\\\\\\\\\\\	12% 10% 8% 6% 4% 2% 0% -2% -4% -6% -8% -10%	Risk key figures  SRI 1  Mountain-View Fund  A A A A A  Yearly Performate  2023  2022  2021  2020  2019	<b>A</b>	5 6 7  EDA <sup>3</sup> 73  +5.09%  -11.30%  -0.19%  +6.61%  +7.20%
2020	2021	2022	2023	20	24			
Master data			Conditions			Other figures		
Fund type		e fund	Issue surcharge		0.00%	Minimum investment	USD	10,000,000.00
Category	Bonds		Planned administr. fee 0.00%		Savings plan -			
Sub category	Bonds: Mixed		Deposit fees 0.00%			UCITS / OGAW  Performance for		Yes
Fund domicile	Luxembourg		1 0					0.00%
Tranch volume			Ongoing charges - Dividends			Redeployment fee 0.00%  Investment company		
Total volume	(04/17/2024) USD 3,827.44 mill.		13.09.2023 1.30 GBP		invesiment comp		rgon AM (ELI)	
Launch date	1/31/2013 No		14.09.2022 1.00 GBP		JPMorgan AM PO Box 275, 2012, Luxemb			
KESt report funds			09.09.2021 1.07 GBP			Luxembourg		
Business year start	01.07.		10.09.2020 0.99 GBP		https://www.jpmorganassetmanagement.de			
Sustainability type	-		05.09.2019 0.64 GBP		-			
Fund manager	Myles Bradshaw, Iain Steal	ey and TEAM			0.0 . 02.			
Performance	1M		M YTD	1Y		2Y 3Y	5Y	Since start
Performance	-0.93%	+5.23	-1.66%	+1.86%	-2.5	3% -7.46%	+1.55%	+19.62%
Performance p.a.	-			+1.85%	-1.2	7% -2.55%	+0.31%	+1.61%
Sharpe ratio	-3.69	1.	64 -2.57	-0.48	-1	.14 -1.60	-0.91	-0.73
Volatility	3.96%	4.19	3.69%	4.22%	4.5	5% 4.05%	3.96%	3.16%
Worst month	-	-1.64	-1.64%	-1.73%	-3.5	2% -3.52%	-3.52%	-3.52%
Best month	-	3.5	% 3.51%	3.51%	3.5	1% 3.51%	3.51%	3.51%
Maximum loss	-1.69%	-2.0	% -1.73%	-4.93%	-8.3	6% -14.48%	-14.48%	-

Austria, Germany, Switzerland, United Kingdom

<sup>1</sup> Important note on update status: The displayed date refers exclusively to the calculation of the NAV.
2 The Mountain-View Data Fund Rating calculates a computative ranking for funds using yield, volatility and trend data. For more information visit MVD Funds Rating
3 Displays the Ethical-Dynamical Ratio calculated according to standard criteria. The maximum value is 100. For more information visit EDA

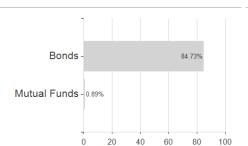





# JPM-Aggregate Bond Fd.C(dist)GBP H / LU0872748966 / A1KA4S / JPMorgan AM (EU)

### Assessment Structure

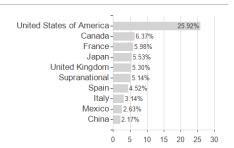
# Assets



# Largest positions



## Countries



Issuer Duration Currencies

