



JPM Emerging Markets Corporate Bond C (dist) - USD / LU1009069961 / A1XA85 / JPMorgan AM (EU)

Last 04/30/2024 ¹	Region		Branch			Type of yield	Туре	
85.69 USD	Emerging Markets		Corporate Bonds			paying dividend	Fixed-Incor	ne Fund
■ JPM Emerging Markets Col ■ Benchmark: IX Anleihen Unter	ernehmen VAD		127 127	June 1	18% 16% 14% 12% 10% 8% 6% 4% 2% 0% -2% -4% -6% -8% -10% -12% -14%	Risk key figures SRI 1 Mountain-View Fund A A A A A Yearly Performat 2023 2022 2021 2020 2019	Δ	5 6 7 EDA ³ 76 +6.76% -12.35% +0.15% +8.61% +12.71%
2020	2021 2	022	2023	2024	-16%			
Master data			Conditions			Other figures		
Fund type	Single f	und	Issue surcharge		0.00%	Minimum investment	USD	10,000,000.00
Category	Во	nds	Planned administr. fee		0.00%	Savings plan		-
Sub category	Corporate Bonds		Deposit fees 0.00%			UCITS / OGAW		Yes
Fund domicile	Luxembourg		Redemption charge 0.00%			Performance fee		0.00%
Tranch volume	(04/30/2024) USD 16.58 mill.		Ongoing charges -			Redeployment fee		0.00%
Total volume	(04/30/2024) USD 597.32 r	mill.	Dividends			Investment comp	oany	
Launch date	4/10/2	014	13.09.2023	2	1.50 USD		JPMo	organ AM (EU)
KESt report funds	Yes		14.09.2022 4.27 USE		1.27 USD	PO Box 275, 2012, Luxembox		2, Luxembourg
Business year start	01	.07.	09.09.2021	4	1.63 USD			Luxembourg
Sustainability type			10.09.2020		1.56 USD	https://www.jpr	morganassetm	anagement.de
Fund manager	Scott McKee,Pierre-Y Bareau,Leah Par		05.09.2019	5	5.01 USD			
Performance	1M	6	M YTD	1Y	2	2Y 3Y	5Y	Since start
Performance	-0.72% -	+9.52	% +1.03% +6	6.61%	+5.40	0% -4.56%	+9.21%	+31.63%
Performance p.a.	-		+6	6.63%	+2.67	7% -1.54%	+1.78%	+2.77%
Sharpe ratio	-4.90	4.0	09 -0.25	0.65	-0.	22 -1.15	-0.37	-0.24
Volatility	2.61%	3.96	% 2.66% 4	1.33%	5.20	0% 4.66%	5.55%	4.48%
Worst month	-	-1.84	% -1.05% -1	1.84%	-5.46	5% -5.46%	-11.74%	-11.74%
Best month	-	4.81	% 3.33%	1.81%	7.25	7.25%	7.25%	7.25%
Maximum loss	-1.23%	-1.35	% -1.35% -4	1.62%	-11.77	7% -22.48%	-22.48%	-

Austria, Germany, Switzerland, United Kingdom, Luxembourg

¹ Important note on update status: The displayed date refers exclusively to the calculation of the NAV.
2 The Mountain-View Data Fund Rating calculates a computative ranking for funds using yield, volatility and trend data. For more information visit MVD Funds Rating
3 Displays the Ethical-Dynamical Ratio calculated according to standard criteria. The maximum value is 100. For more information visit EDA





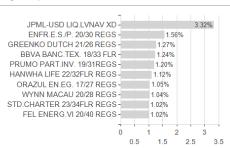
JPM Emerging Markets Corporate Bond C (dist) - USD / LU1009069961 / A1XA85 / JPMorgan AM (EU)

Assessment Structure

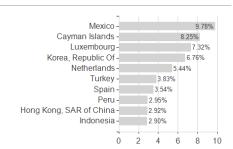
0

Assets Bonds - 96.29% Mutual Funds - 3.32%

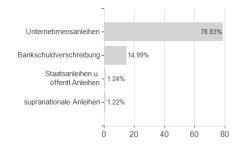
Largest positions



Countries



Issuer Duration Currencies



40

80

100

