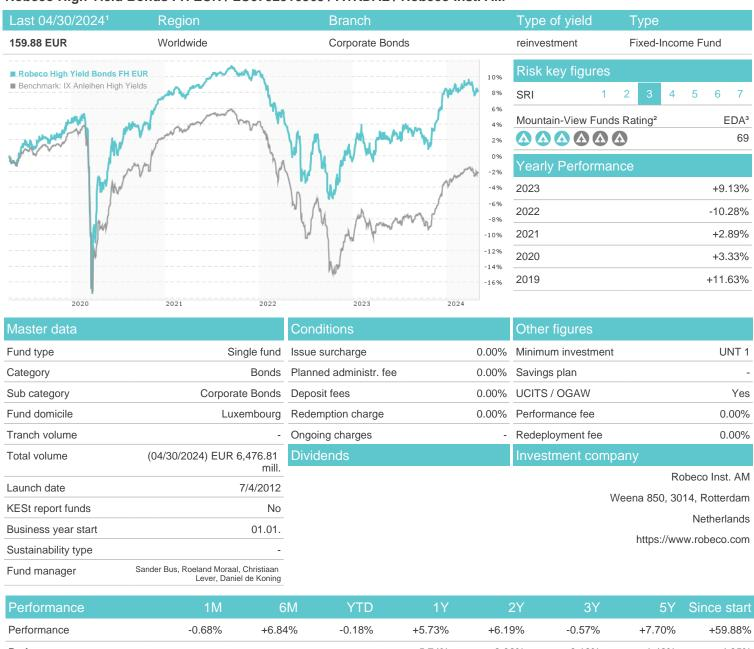




Robeco High Yield Bonds FH EUR / LU0792910563 / A1KDAL / Robeco Inst. AM



| Performance | 1M | 6M | YTD | 1Y | 2Y | 3Y | 5Y | Since start |
|------------------|--------|--------|--------|--------|--------|---------|---------|-------------|
| Performance | -0.68% | +6.84% | -0.18% | +5.73% | +6.19% | -0.57% | +7.70% | +59.88% |
| Performance p.a. | - | - | - | +5.74% | +3.06% | -0.19% | +1.49% | +4.05% |
| Sharpe ratio | -3.63 | 2.48 | -1.18 | 0.45 | -0.12 | -0.73 | -0.31 | 0.03 |
| Volatility | 3.39% | 4.17% | 3.72% | 4.29% | 6.34% | 5.48% | 7.51% | 6.54% |
| Worst month | - | -0.95% | -0.95% | -1.07% | -6.29% | -6.29% | -10.82% | -10.82% |
| Best month | - | 4.21% | 2.45% | 4.21% | 5.04% | 5.04% | 5.85% | 5.85% |
| Maximum loss | -1.53% | -1.78% | -1.78% | -3.01% | -8.31% | -15.08% | -21.56% | - |

Distribution permission

Austria, Germany, Switzerland, Luxembourg

¹ Important note on update status: The displayed date refers exclusively to the calculation of the NAV.

¹ important note on update status: The displayed date refers exclusively to the calculation of the NAV.

2 The Mountain-View Data Fund Rating calculates a computative ranking for funds using yield, volatility and trend data. For more information visit MVD Funds Rating





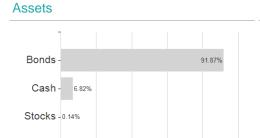
Robeco High Yield Bonds FH EUR / LU0792910563 / A1KDAL / Robeco Inst. AM

3 Displays the Ethical-Dynamical Ratio calculated according to standard criteria. The maximum value is 100. For more information visit EDA

Assessment Structure

0

20




40

60

80

100

Largest positions



Countries



Issuer Duration Currencies

