

baha WebStation

Capital Group Emerging Markets Local Currency Debt Fund (LUX) Z EUR / LU0815114979 / A1T6CH / Capital Int. M.

Last 06/04/20241	Region	E	Branch		Type of yield	Туре	
10.84 EUR	Emerging Markets	В	Bonds: Mixed		reinvestment	Fixed-Incom	e Fund
Capital Group Emerging Mark Benchmark: IX Anleihen gemisc		(LUX) Z EUR		14%	Risk key figures		
	M. mus		Mm.r	10%	SRI 1	2 3 4	5 6 7
Ann	(and when and the	M Nu	A.W W	8% 6%	Mountain-View Fund		EDA ³
Man Mar	M	MAL W	M ^{-W}	4% 2%			73
	M	VWW "		0% 	Yearly Performa	nce	
·····		\mathbb{N}			2023		+12.11%
				10%	2022		-5.12%
		\sim	Ammy		2021		+2.27%
			Par		2020		-4.52%
		V			2019		+15.96%
2020	2021	2022	2023	2024			

Master data		Conditions		Other figures	
Fund type	Single fund	Issue surcharge	5.25%	Minimum investment	UNT 0
Category	Bonds	Planned administr. fee	0.00%	Savings plan	-
Sub category	Bonds: Mixed	Deposit fees	0.14%	UCITS / OGAW	Yes
Fund domicile	Luxembourg	Redemption charge	0.00%	Performance fee	0.00%
Tranch volume	(06/04/2024) USD 128.21 mill.	Ongoing charges	-	Redeployment fee	0.00%
Total volume	(06/04/2024) USD 1,602.25	Dividends		Investment company	
	mill.				Capital Int. M. Co.
Launch date	4/25/2013	37A, Avenue J-F Kennedy, 1855, Luxemburg Luxembourg			
KESt report funds	No				
Business year start	01.01.				
Sustainability type	-			https://wv	ww.capitalgroup.com
Fund manager	L. Freitas de Oliveira, K. Spence				

Performance	1M	6M	YTD	1Y	2Y	3Y	5Y	Since start
Performance	-1.63%	+0.18%	-1.63%	+2.65%	+10.61%	+7.43%	+11.87%	+13.39%
Performance p.a.	-	-	-	+2.65%	+5.19%	+2.42%	+2.27%	+1.38%
Sharpe ratio	-5.50	-0.76	-1.78	-0.20	0.21	-0.20	-0.19	-0.28
Volatility	4.09%	4.50%	4.27%	5.72%	6.68%	6.98%	7.92%	8.50%
Worst month	-	-1.27%	-1.27%	-1.48%	-2.44%	-4.30%	-12.62%	-12.62%
Best month	-	2.32%	2.32%	2.77%	3.86%	3.86%	4.61%	5.54%
Maximum loss	-2.43%	-2.43%	-2.43%	-4.63%	-6.11%	-9.42%	-19.22%	-

Austria, Germany, Switzerland, Luxembourg

1 Important note on update status: The displayed date refers exclusively to the calculation of the NAV. 2 The Mountain-View Data Fund Rating calculates a computative ranking for funds using yield, volatility and trend data. For more information visit MVD Funds Rating

DISCLAIMER: The information on this page are for informational purposes only and should neither an offer to sell nor a solicitation for the purchase of the security or recommendation in favor of the security or be understood, baha GmbH assumes no liability despite thorough searches for the accuracy of the data. Funds data from: www.mountain-view.com. Fact Sheet created by: www.baha.com Created: 06/06/202-



/ww.baha.com

12.30%

14

9.61%

9.42%

8.86%

8 48%

8.24%

8 10 12

Capital Group Emerging Markets Local Currency Debt Fund (LUX) Z EUR / LU0815114979 / A1T6CH / Capital Int. M.

Investment strategy

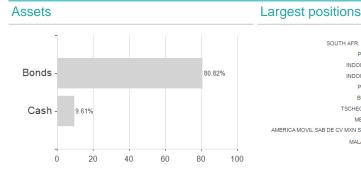
Essential features The fund invests primarily in bonds that are admitted to an official listing or traded on other regulated markets. The fund normally invests in bonds of issuers in emerging markets, in countries with a credit rating of Ba or lower or BB or lower, in countries that are or have been in the past five years on an International Monetary Fund ("IMF") program, or in countries that have outstanding liabilities with the IMF.


Investment goal

Issuer

The fund seeks to provide a high level of longterm total return, of which current income is a significant component, by investing primarily in local currency denominated government and corporate bonds.

Assessment Structure





Currencies

Countries

Indonesia-

Mexico

Poland-

Malaysia -

Thailand-

Brazil -

China

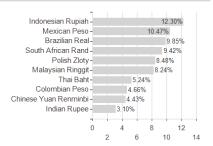
0

2 4 6

Colombia -

South Africa

Cash-



4.94%

4.46%

4 43%

4 40%

