



Dirk Müller Premium Aktien EUR. / DE000A111ZF1 / A111ZF / WARBURG INVEST KAG

| Last 04/17/2024 ¹ | Region | | Branch | | | Type of yield | Туре | |
|--|-------------------------------|-------|-------------------------|--------|--|--|---------------|--|
| 87.72 EUR | Worldwide | | Mixed Sectors | | | reinvestment | Equity Fund | t |
| ■ Dirk-Müller Premium Aktien ■ Benchmark: IX-Aktien Welt E | n n | 2022 | 2023 | 202: | 32.5% 30.0% 27.5% 25.0% 25.0% 20.0% 17.5% 15.0% 10.0% 7.5% 5.0% 2.5% -5.0% -7.5% -10.0% -7.5% -10.0% -17.5% -10.0% | Risk key figures SRI 1 Mountain-View Fund A A A A A Yearly Performate 2023 2022 2021 2020 2019 | A | 5 6 7 EDA ³ 74 +3.94% -7.71% -4.29% -5.65% -0.37% |
| Master data | | | Conditions | | | Other figures | | |
| Fund type | Single | fund | Issue surcharge | | 4.00% | Minimum investment | | UNT 0 |
| Category | E | quity | Planned administr. fee | | 0.00% | Savings plan | | - |
| Sub category | Mixed Sectors | | Deposit fees 0.05% | | 0.05% | UCITS / OGAW | | Yes |
| Fund domicile | Germany | | Redemption charge 0.00% | | 0.00% | Performance fee | | 0.00% |
| Tranch volume | (04/17/2024) EUR 304.62 mill. | | Ongoing charges - | | Redeployment fee | | 0.00% | |
| Total volume | (06/30/2023) EUR 345.02 | mill. | Dividends | | | Investment comp | any | |
| Launch date | 4/17/2015 | | 02.01.2018 0.03 EUR | | WARBURG INVEST KAG | | | |
| KESt report funds | Yes | | 02.01.2017 0.25 EUR | | Ferdinandstraße 75, 20095, Hamburg | | | |
| Business year start | 0 | 1.01. | | | | | | Germany |
| Sustainability type | | | | | | http | os://www.warb | urg-fonds.com |
| Fund manager | Baader Ban | k AG | | | | | | |
| Performance | 1M | 6 | M YTD | 1Y | 2 | 2Y 3Y | 5Y | Since start |
| Performance | -1.38% | +3.38 | +0.07% | +5.19% | -3.8 | 1% -3.82% | -12.21% | -12.01% |
| Performance p.a. | - | | | +5.18% | -1.92 | 2% -1.29% | -2.57% | -1.41% |
| Sharpe ratio | -3.79 | 0. | -0.49 | 0.25 | -1. | 25 -1.14 | -0.95 | -0.73 |
| Volatility | 5.14% | 6.40 | 7.50% | 5.13% | 4.64 | 4.56% | 6.81% | 7.29% |
| Worst month | - | -1.68 | -1.68% | -1.68% | -2.27 | 7% -2.27% | -3.38% | -4.16% |
| Best month | - | 2.31 | % 2.31% | 2.31% | 2.3 | 1% 2.31% | 2.43% | 4.46% |
| Maximum loss | -2.14% | -3.15 | -3.15% | -3.15% | -9.36 | 6% -12.23% | -19.70% | - |

Distribution permission

Austria, Germany, Switzerland

¹ Important note on update status: The displayed date refers exclusively to the calculation of the NAV.
2 The Mountain-View Data Fund Rating calculates a computative ranking for funds using yield, volatility and trend data. For more information visit MVD Funds Rating


³ Displays the Ethical-Dynamical Ratio calculated according to standard criteria. The maximum value is 100. For more information visit EDA



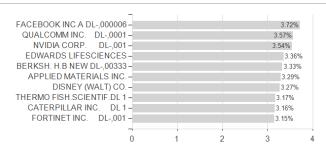


Dirk Müller Premium Aktien EUR. / DE000A111ZF1 / A111ZF / WARBURG INVEST KAG

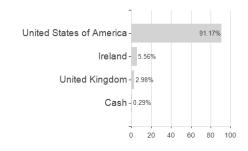
Assessment Structure



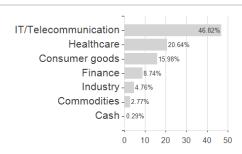
Largest positions



Countries Branches Currencies



20



100

