



Robeco BP Global Premium Equities C EUR / LU0940004830 / A1XEB8 / Robeco Inst. AM

Last 05/09/2024 ¹	Region		Branch			Type of yield	Туре	
228.06 EUR	Worldwide		Mixed Sectors			paying dividend	Equity Fund	d
Robeco BP Global Premium					70%	Risk key figures	;	
■ Benchmark: IX Aktien Welt EU					,08 - 60%	SRI 1	2 3 4	5 6 7
			4/1.4	/V/M./10	50%	Mountain-View Fun	ds Rating²	EDA ³
		MM	M 7/12 12/12	0,99	40%	4 4 4 4 4 4 5 4		
	Jan Market		W		30%	Yearly Performance		
			War on a property	AMANA	20%	2023 +10		+10.77%
m section	A.A.		In Mary his		10%	2022		+2.38%
Mark.	₩				0%	2021		+30.42%
	71				-10%	2020		-5.12%
					-20%	2019		+23.25%
2020	2021	2022	2023	2024	-30%			
Master data			Conditions			Other figures		
Fund type	Single fund		Issue surcharge		0.00%			UNT 1
Category	Equity		Planned administr. fee 0.00		0.00%	Savings plan -		
Sub category	Mixed Sectors		Deposit fees		0.00%	UCITS / OGAW		Yes
Fund domicile	Luxembourg		Redemption charge		0.00%	Performance fee		0.00%
Tranch volume	- (05/09/2024) EUR 4,517.17 mill. 9/4/2013 Yes 01.01.		Ongoing charges		-	,		0.00%
Total volume			Dividends			Investment com		
Launch date			20.03.2024	1.08 EUR 1.00 EUR			Robeco Inst. AM	
KESt report funds			13.12.2023 21.09.2023	0.99 EUR		Weena 850, 3014, Rotterdar Netherland https://www.robeco.cor		
Business year start			15.06.2023	0.95 EUR				
Sustainability type			16.03.2023	1.01 EUR				
Fund manager	Joshua Jones & Christo							
Performance	1M		SM YTD	1Y		2Y 3Y	5Y	Since start
Performance	+1.04%	+19.12		+21.15%	+27.4		+70.03%	+195.93%
Performance p.a.	-			+21.08%	+12.8		+11.19%	+10.69%
Sharpe ratio	1.16		67 4.16	2.09		.76 0.53	0.42	0.44
Volatility	8.25%	6.79		8.29%	11.9		17.69%	15.50%
Worst month	-	-1.60		-4.09%	-8.0		-18.03%	-18.03%
Best month	-	5.66		5.66%	11.1		14.83%	14.83%
Maximum loss	-2.43%	-2.77	7% -2.77%	-6.53%	-10.4	5% -10.45%	-38.36%	-

Austria, Germany, Switzerland, Luxembourg


¹ Important note on update status: The displayed date refers exclusively to the calculation of the NAV.
2 The Mountain-View Data Fund Rating calculates a computative ranking for funds using yield, volatility and trend data. For more information visit MVD Funds Rating
3 Displays the Ethical-Dynamical Ratio calculated according to standard criteria. The maximum value is 100. For more information visit EDA



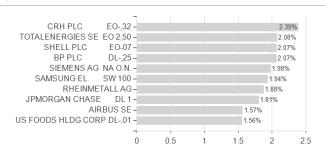


Robeco BP Global Premium Equities C EUR / LU0940004830 / A1XEB8 / Robeco Inst. AM

Assessment Structure



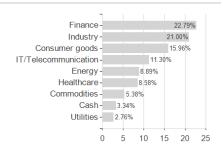
Largest positions



Countries Branches Currencies



20



100

