



Vontobel Fd.Tw.Four Abs.Ret.Cr.Fd.AH H / LU1380459195 / A2AF2V / Vontobel AM

Last 05/24/2024 ¹	Region		Branch		Type of yield	Туре	
76.91 CHF	Worldwide		Corporate Bonds		paying dividend Fixed-Income Fund		ne Fund
■ Vontobel Fd.Tw.Four Abs.Ret.C ■ Benchmark: IX Anleihen Unterneh	The state of the s		2,47	6 % 5 % 4 9% 3 9% 2 9% 1 9% -2 9% -3 9% -4 9% -5 9% -7 9% -9 9% -1 1 9	Risk key figures SRI 1 Mountain-View Funds A A A A A Yearly Performan 2023 2022 2021 2020 2019	A	5 6 7 EDA ³ 78 +1.71% -7.23% -1.02% +0.89% +2.51%
2020	2021 2	022	2023 2024				
Master data			Conditions		Other figures		
Fund type	Single fund		Issue surcharge		Minimum investment UN		UNT 0
Category	Bonds		Planned administr. fee 0.0		Savings plan		
Sub category	Corporate Bonds		Deposit fees 0.00%		UCITS / OGAW		Yes
Fund domicile	Luxembourg		Redemption charge			0.00%	
Tranch volume	(05/24/2024) GBP 3.68 mill.		Ongoing charges -				0.00%
Total volume	(05/24/2024) GBP 2,867.86 mill.		Dividends		Investment comp	any	
Launch date	3/23/2016 Yes 01.09.		27.11.2023 2.48		Gotthardstrasse 43, 8022, Züric Switzerlar		Vontobel AM
KESt report funds			28.11.2022 2.47 (
Business year start			24.11.2021 2.92				
Sustainability type			25.11.2020 3.26		https://www.vontobel.com		
Fund manager	Bowie , Shannon , Anderson ,		26.11.2019 3.61				
Performance	Daley , 1 İVİ		M YTD 1Y	:	2Y 3Y	5Y	Since start
Performance	+0.17%	+1.43	% +0.04% +2.40%	-1.9	1% -6.64%	-4.90%	-4.15%
Performance p.a.	-		- +2.40%	-0.9	6% -2.26%	-1.00%	-0.55%
Sharpe ratio	-1.29	-0.	70 -2.99 -1.08	-2	.56 -3.58	-3.08	-3.16
Volatility	1.33%	1.27	% 1.24% 1.30%	1.8	6% 1.69%	1.56%	1.38%
Worst month	-	-0.49	% -0.49% -0.70%	-2.9	4% -2.94%	-3.21%	-3.21%
Best month	-	1.09	% 1.09% 1.09%	1.3	4% 1.34%	1.34%	1.34%
Maximum loss	-0.31%	-0.56	% -0.56% -0.89%	-5.8	7% -10.67%	-10.67%	_

Austria, Germany, Switzerland, Luxembourg

¹ Important note on update status: The displayed date refers exclusively to the calculation of the NAV.
2 The Mountain-View Data Fund Rating calculates a computative ranking for funds using yield, volatility and trend data. For more information visit MVD Funds Rating
3 Displays the Ethical-Dynamical Ratio calculated according to standard criteria. The maximum value is 100. For more information visit EDA






Vontobel Fd.Tw.Four Abs.Ret.Cr.Fd.AH H / LU1380459195 / A2AF2V / Vontobel AM

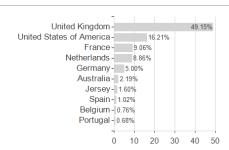
Assessment Structure

Assets Bonds - 96.09% Cash -0.51%

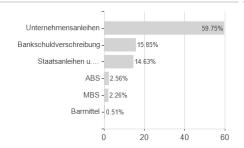
Largest positions



Countries

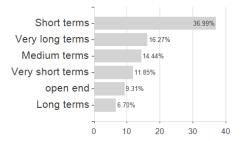


Issuer





100



Currencies

