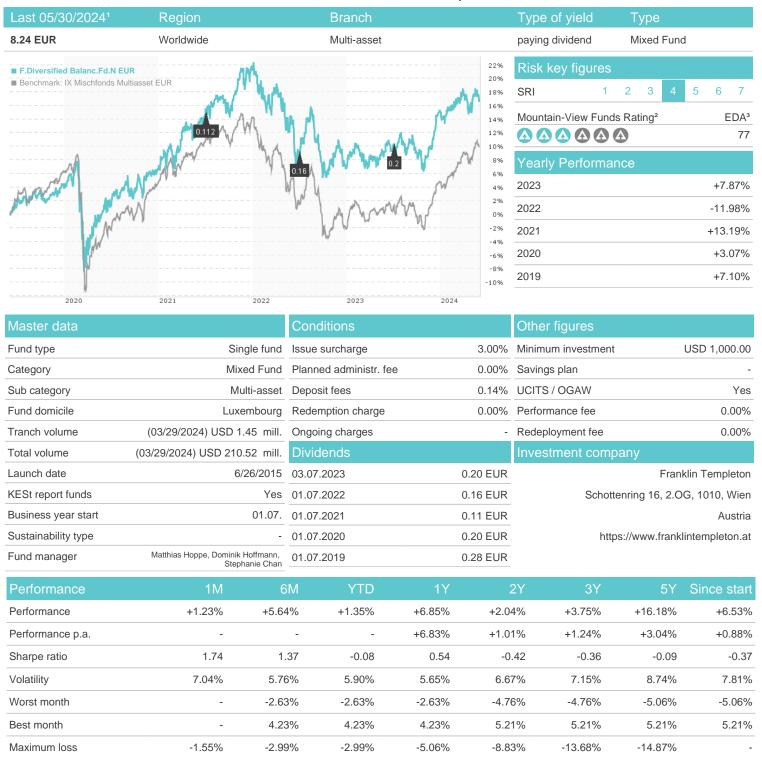




## F.Diversified Balanc.Fd.N EUR / LU1244551468 / A14UK1 / Franklin Templeton



## Distribution permission

Austria, Germany, Switzerland, Luxembourg

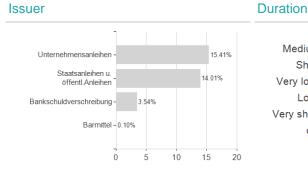
<sup>1</sup> Important note on update status: The displayed date refers exclusively to the calculation of the NAV.
2 The Mountain-View Data Fund Rating calculates a computative ranking for funds using yield, volatility and trend data. For more information visit MVD Funds Rating

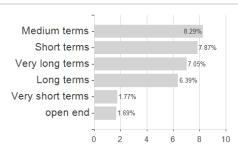
<sup>3</sup> Displays the Ethical-Dynamical Ratio calculated according to standard criteria. The maximum value is 100. For more information visit EDA




## F.Diversified Balanc.Fd.N EUR / LU1244551468 / A14UK1 / Franklin Templeton

## Largest positions Countries **Assets** 3.01% United States of America-38.12% 2.81% 2.65% United Kingdom - 6.13% France - 5.02% ALPHABET INC.CL.A DL-.001 -Stocks 51.86% Franklin Templeton Investment Funds - Franklin E... MICROSOFT DL-,00000625-2.46% Germany - 4.91% Bonds 32.97% FTI-F.EM.COR.D. YEOD-2.29% Netherlands - 4.62% GROSSBRIT, 23/53-1.97% Japan - 3.33% Spain - 2.15% Italy - 2.00% Mutual Funds COSTCO WHOLESALE DL-,005-1.97% APPLE INC. -1.82% Cash - 0.10% UBS ETF CHINA ESG ADLD 1 77% Sweden - 1.41% HOME DEPOT INC. DL-,05-1.34% Australia - 1.31% 2 0 60 20 30 10 0.5 1.5 2.5 3.5







Currencies