



# Pictet-Global Emerging Debt P / LU0760711878 / A1JWLA / Pictet AM (EU)

Last 05/14/20241	Region	Branch		Type of yield	Туре	
982.78 HKD	Emerging Markets	Bonds: Mixed		paying dividend	Fixed-Incom	e Fund
■ Pictet-Global Emerging Debt P ■ Benchmark: IX Anleihen gemischt US			14% 12% 10% 8% 6% 4% 2% 0% -2% -4% -6% -8% -10% -12% -14%	Risk key figures SRI 1  Mountain-View Funds A A A A A A  Yearly Performance 2023 2022 2021 2020 2019		5 6 7  EDA <sup>3</sup> 73  +7.68%  -16.68%  -3.66%  +7.19%  +13.67%
Master data	2021 2022	Conditions	2024	Other figures		
Fund type	Single fund	Issue surcharge	5.00%	Minimum investment		UNT 0
Category	Bonds	Planned administr. fee	0.00%	Savings plan		-
Sub category	Bonds: Mixed	Deposit fees	0.05%	UCITS / OGAW		Yes
Fund domicile	Luxembourg	Redemption charge	1.00%	Performance fee		0.00%
Tranch volume (0	05/14/2024) USD 8.01 mill.		-	Redeployment fee		0.00%
Total volume (	05/14/2024) USD 1,882.89 mill.	Dividends		Investment compa		
Launch date	4/11/2012	23.04.2024	3.00 HKD			ctet AM (EU)
KESt report funds	Yes	21.03.2024 3.00 HKD				ewald, 2226, Luxemburg
Business year start	01.10.	21.02.2024 3.00 HK				Luxembourg
Sustainability type	-	23.01.2024 3.00 HK				t/de/germany
Fund manager Char	morro, Preece, Gocer, Simpson	21.12.2023	3.00 HKD			
Performance	1M (	SM YTD	1Y :	2Y 3Y	5Y	Since start
Performance	+1.01% +9.1	0% +1.14%	+8.22% +3.8	4% -10.00%	+0.18%	+5.83%
Performance p.a.	-		+8.22% +1.9	1% -3.45%	+0.04%	+0.80%
Sharpe ratio	1.28 2	.08 -0.09	0.60 -0	.24 -0.97	-0.45	-0.40
Volatility	7.48% 7.3	8% 7.34%	7.32% 8.1	5% 7.52%	8.49%	7.59%
Worst month	2.9	7% -2.97%	-3.79% -6.5	3% -6.53%	-14.34%	-14.34%
Best month	- 5.9	9% 4.72%	5.99% 7.0	6% 7.06%	7.06%	7.06%
Maximum loss	-1.36% -3.6	4% -3.64%	-7.95% -14.8	8% -25.80%	-26.86%	-

Austria, Germany, Switzerland, Luxembourg

<sup>1</sup> Important note on update status: The displayed date refers exclusively to the calculation of the NAV.
2 The Mountain-View Data Fund Rating calculates a computative ranking for funds using yield, volatility and trend data. For more information visit MVD Funds Rating
3 Displays the Ethical-Dynamical Ratio calculated according to standard criteria. The maximum value is 100. For more information visit EDA



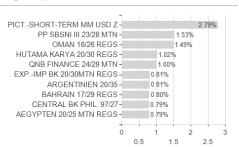


# Pictet-Global Emerging Debt P / LU0760711878 / A1JWLA / Pictet AM (EU)

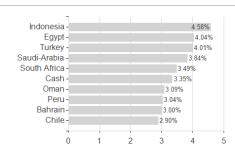
## Assessment Structure

# Assets Bonds - 92.82% Cash - 3.35% Mutual Funds - 2.79%

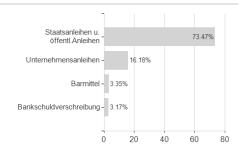
## Largest positions



## Countries



## Issuer

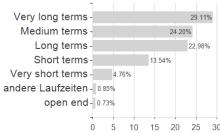


40

80

100





## Currencies

