



Pictet-Global Emerging Debt I / LU0953040879 / A1XAFP / Pictet AM (EU)

Last 05/28/2024 ¹	Region		Branch			Type of yield	Туре		
269.99 USD	Emerging Markets		Bonds: Mixed			paying dividend Fixed-Income I		ne Fund	
■ Pictet-Global Emerging Debt I ■ Benchmark: IX Anleihen gemischt US	14.52	00022	10.76	11.35	16% 14% 12% 10% 8% 6% 4% 2% 0% -2% -4% -6% -8% -10% -12% -14% -16%	Risk key figures SRI 1 Mountain-View Funds AAAAA Yearly Performar 2023 2022 2021 2020 2019	A	5 6 7 EDA ³ 73 +8.21% -16.03% -3.64% +8.32% +14.84%	
Master data	2021	J22	Conditions	2024		Other figures			
Fund type	Single	fund	Issue surcharge	5	5.00%	Minimum investment	LISD	1,000,000.00	
Category		onds	Planned administr. fee		0.00%	Savings plan	030	1,000,000.00	
Sub category	Bonds: Mixed		Deposit fees 0.05%			UCITS / OGAW		Yes	
Fund domicile	Luxembourg		<u> </u>		.00%	Performance fee		0.00%	
Tranch volume ((05/28/2024) USD 3.68 mill.		Ongoing charges -		_	Redeployment fee		0.00%	
Total volume (05/28/2024) USD 1,87		Dividends			Investment comp	any		
	0/4/	mill.	05.12.2023	11.35	USD		Р	ictet AM (EU)	
Launch date	9/4/2013 Yes 01.10 amorro, Preece, Gocer, Simpson		06.12.2022	10.76 USD 14.52 USD 14.82 USD 17.10 USD					
KESt report funds Business year start			06.12.2021					Luxemburg Luxembourg	
Sustainability type			04.12.2020				www.am.nicte	v.am.pictet/de/germany	
			04.12.2019					or do germany	
	mono, Freece, Gocer, Sin	ipson							
Performance	1M		M YTD	1Y	2	2Y 3Y	5Y	Since start	
Performance Performance				1Y 0.34%	+3.71		5Y +3.30%	Since start +8.04%	
	1M	6	% +1.31% +1			% -9.41%			
Performance	1M +1.23%	6 +7.13	% +1.31% +1	0.34%	+3.71	% -9.41% 5% -3.24%	+3.30%	+8.04%	
Performance Performance p.a.	1M +1.23%	6 +7.13	% +1.31% +1 +1 53 -0.07	0.34%	+3.71	% -9.41% 5% -3.24% 24 -0.93	+3.30% +0.65%	+8.04%	
Performance Performance p.a. Sharpe ratio	1M +1.23% - 2.67	+7.13 1.	% +1.31% +1 +1 53 -0.07 % 7.15%	0.34% 0.37% 0.90	+3.71 +1.85	% -9.41% 5% -3.24% 24 -0.93 8% 7.58%	+3.30% +0.65% -0.37	+8.04% +1.10% -0.35	
Performance Performance p.a. Sharpe ratio Volatility	1M +1.23% - 2.67 4.83%	1. 7.24	% +1.31% +1 +1 53 -0.07 % 7.15% % -2.86% -	0.34% 0.37% 0.90 7.33%	+3.71 +1.85 -0. 8.13	% -9.41% 6% -3.24% 24 -0.93 8% 7.58% % -6.51%	+3.30% +0.65% -0.37 8.56%	+8.04% +1.10% -0.35 7.68%	

Austria, Germany, Switzerland

¹ Important note on update status: The displayed date refers exclusively to the calculation of the NAV.
2 The Mountain-View Data Fund Rating calculates a computative ranking for funds using yield, volatility and trend data. For more information visit MVD Funds Rating
3 Displays the Ethical-Dynamical Ratio calculated according to standard criteria. The maximum value is 100. For more information visit EDA



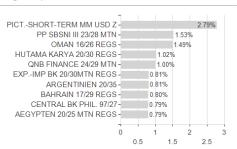


Pictet-Global Emerging Debt I / LU0953040879 / A1XAFP / Pictet AM (EU)

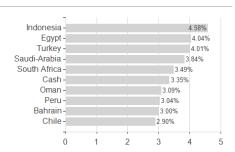
Assessment Structure

Assets Bonds - 92.82% Cash - 3.35% Mutual Funds - 2.79%

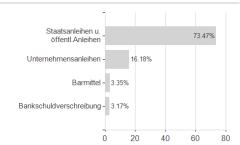
Largest positions



Countries



Issuer

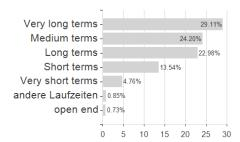


40

80

100





Currencies

