



## M&G(Lux)Opt.Income Fd.A Dis CHF H / LU1670723995 / A2JRC5 / M&G Luxembourg

Last 05/15/2024 <sup>1</sup>	Region		Branch			Type of yield	Туре		
8.15 CHF	Worldwide	Worldwide		Mixed Fund/Focus Bonds			paying dividend Mixed Fund		
■ M&G(Lux)Opt.Income Fd.A  ■ Benchmark: IX Mischfonds an	10° U 194		0,1859	0,2101	0,000	Risk key figures  SRI 1  Mountain-View Funds  A A A A A  Yearly Performan  2023  2022  2021  2020  2019	<b>A</b>	5 6 7  EDA <sup>3</sup> 70  +8.16% -12.74% +0.93% +1.26% +7.05%	
2020	2021	2022	2023	2024	· · · · · · · · · · · · · · · · · · ·				
Master data			Conditions			Other figures			
Fund type	Single fund				4.00%			EUR 1,000.00	
Category	Mixed Fund				0.00%	Savings plan		Yes	
Sub category	Mixed Fund/Focus Bonds		Deposit fees 0.40%		UCITS / OGAW		Yes		
Fund domicile	Luxembourg							0.00%	
Tranch volume	(05/15/2024) EUR 9,474.33 mill.					Redeployment fee 0.00%			
Total volume			Dividends 22.04.2024 0.21 CHF		Investment comp		2 Luvombourg		
Launch date	9/	9/7/2018 No 01.04.		23.10.2023 0.21 CHF		M&G Luxembourg  16, Boulevard Royal, 2449, Luxembourg  Luxembourg		•	
KESt report funds				24.04.2023 0.21 CH					
Business year start					0.19 CHF	https://www.mandg.		Ü	
Sustainability type		-		24.10.2022 0.17 25.04.2022 0.12			πιρο.//\	v vv vv.manag.iu	
Fund manager	Richard Woolnough, Stefar	n Isaacs	20.04.2022		0.12 0111				
Performance	1M	6	M YTD	1Y		2Y 3Y	5Y	Since start	
Performance	+0.99%	+3.09	9% -2.01%	+3.40%	+2.0	2% -7.61%	-2.71%	+3.76%	
Performance p.a.	-			+3.39%	+1.0	1% -2.61%	-0.55%	+0.40%	
Sharpe ratio	1.54	0.	43 -1.71	-0.07	-0	.41 -1.08	-0.76	-0.72	
Volatility	5.81%	5.76	5% 5.38%	5.86%	6.8	9% 5.96%	5.72%	4.79%	
Worst month	-	-2.46	5% -2.46%	-2.46%	-5.5	6% -5.56%	-9.07%	-9.07%	
Best month	-	4.14	1% 3.99%	4.14%	4.3	7% 4.37%	5.22%	5.22%	
Maximum loss	-0.88%	-4.15	5% -3.50%	-4.65%	-11.0	0% -19.18%	-19.18%	-	

Austria, Germany, Switzerland

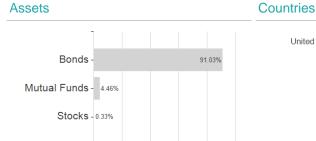
<sup>1</sup> Important note on update status: The displayed date refers exclusively to the calculation of the NAV.
2 The Mountain-View Data Fund Rating calculates a computative ranking for funds using yield, volatility and trend data. For more information visit MVD Funds Rating
3 Displays the Ethical-Dynamical Ratio calculated according to standard criteria. The maximum value is 100. For more information visit EDA





## M&G(Lux)Opt.Income Fd.A Dis CHF H / LU1670723995 / A2JRC5 / M&G Luxembourg


#### Assessment Structure



40

80


100



10 15 20 25 30



Largest positions



# Issuer Duration Currencies

