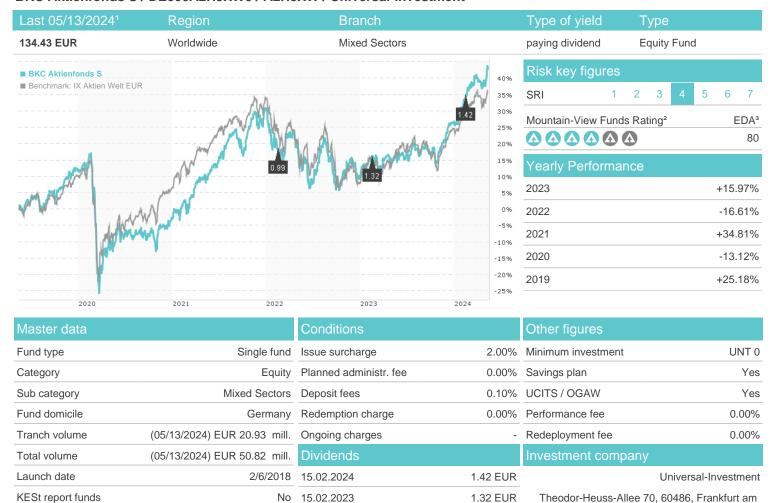




Germany

https://www.universal-investment.com

BKC Aktienfonds S / DE000A2H5XW0 / A2H5XW / Universal-Investment



Performance	1M	6M	YTD	1Y	2Y	3Y	5Y	Since start
Performance	+3.03%	+20.02%	+12.84%	+22.76%	+23.61%	+30.05%	+44.74%	+47.13%
Performance p.a.	-	-	-	+22.83%	+11.16%	+9.15%	+7.67%	+6.35%
Sharpe ratio	4.17	5.35	4.49	2.31	0.64	0.44	0.26	0.18
Volatility	10.47%	7.60%	7.99%	8.28%	11.55%	12.02%	14.69%	13.87%
Worst month	-	-2.25%	-2.25%	-2.25%	-7.27%	-7.27%	-19.34%	-19.34%
Best month	-	5.45%	5.45%	5.45%	9.98%	9.98%	9.98%	9.98%
Maximum loss	-1.37%	-3.02%	-3.02%	-5.49%	-13.15%	-19.19%	-36.50%	-

0.99 EUR

1.07 EUR

1.57 EUR

Business year start

Sustainability type

Fund manager

Germany

01.01.

15.02.2022

15.02.2021

17.02.2020


¹ Important note on update status: The displayed date refers exclusively to the calculation of the NAV.
2 The Mountain-View Data Fund Rating calculates a computative ranking for funds using yield, volatility and trend data. For more information visit MVD Funds Rating

³ Displays the Ethical-Dynamical Ratio calculated according to standard criteria. The maximum value is 100. For more information visit EDA

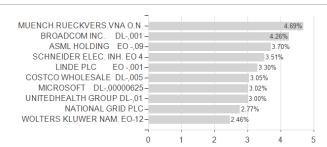


BKC Aktienfonds S / DE000A2H5XW0 / A2H5XW / Universal-Investment





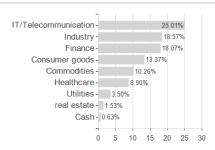
Largest positions



Countries Branches Currencies



20



100

