



## Vontobel Fd.Multi Asset Solution I / LU1564308895 / A2JKNR / Vontobel AM

Last 05/08/2024 <sup>1</sup>	Region	Branch			Type of yield	Туре	
114.49 EUR	Worldwide	Multi-asset			reinvestment	Mixed Fund	d
■ Vontobel Fd.Multi Asset Sol ■ Benchmark: IX Mischfonds Mi		2023	2024	14% 12% 10% 8% 6% 4% 2% 0% -2% -4% -6% -8% -10%	Risk key figures SRI 1  Mountain-View Fund A A A A A  Yearly Performat 2023 2022 2021 2020 2019	Δ	5 6 7  EDA <sup>3</sup> 75  +6.73% -10.79% +3.65% +5.81% +10.58%
Master data		Conditions			Other figures		
Fund type	Single fu	d Issue surcharge		5.00%	Minimum investment		UNT 0
Category	Mixed Ful	Planned administr. fee		0.00%	Savings plan		-
Sub category	Multi-ass	et Deposit fees		0.00%	UCITS / OGAW		Yes
Fund domicile	Luxembou	Redemption charge		0.30%	Performance fee		0.00%
Tranch volume	(05/08/2024) EUR 54.42 m	II. Ongoing charges		-	Redeployment fee		0.00%
Total volume	(05/08/2024) EUR 159.76 m	II. Dividends			Investment comp	oany	
Launch date	2/23/20	7					Vontobel AM
KESt report funds	1	lo			Gott	hardstrasse 43	3, 8022, Zürich
Business year start	01.0	9.					Switzerland
Sustainability type		<u>-</u>				https://www	v.vontobel.com
Fund manager	Gianluca Ung				0) (		0: -
Performance	1M	6M YTD	1Y		2Y 3Y	5Y	Since start
Performance		.48% +1.24%	+5.36%	+3.5		+10.41%	+14.49%
Performance p.a.	-		+5.34%	+1.7	4% -0.44%	+2.00%	+1.90%
Sharpe ratio	-0.94	2.37 -0.05	0.36	-0	.40 -0.92	-0.32	-0.39
Volatility	5.41%	.09% 4.04%	4.25%	5.1	2% 4.62%	5.66%	4.96%
Worst month	2	.07% -2.07%	-2.07%	-3.8	1% -3.81%	-8.66%	-8.66%
Best month	- 3	.61% 3.03%	3.61%	4.0	3% 4.03%	5.41%	5.41%
Maximum loss	-1.53% -2	.18% -2.18%	-3.35%	-7.1	6% -12.05%	-15.54%	-

Germany, Switzerland

<sup>1</sup> Important note on update status: The displayed date refers exclusively to the calculation of the NAV.
2 The Mountain-View Data Fund Rating calculates a computative ranking for funds using yield, volatility and trend data. For more information visit MVD Funds Rating
3 Displays the Ethical-Dynamical Ratio calculated according to standard criteria. The maximum value is 100. For more information visit EDA

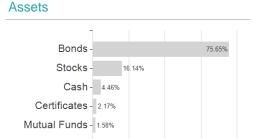


## Vontobel Fd.Multi Asset Solution I / LU1564308895 / A2JKNR / Vontobel AM

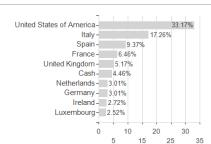
60

80

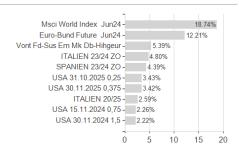
## Assessment Structure



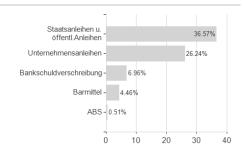
### Countries



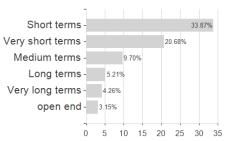
# Largest positions



#### Issuer







## Currencies

