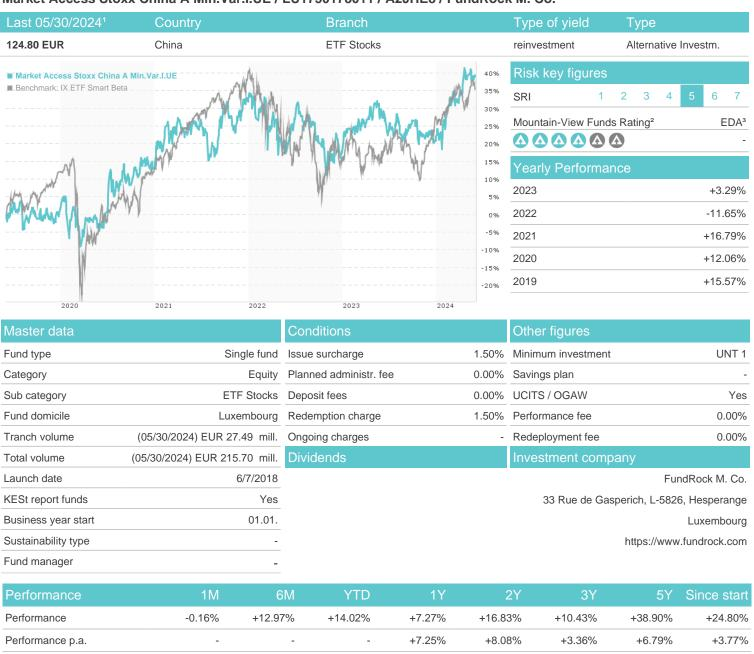




Market Access Stoxx China A Min.Var.I.UE / LU1750178011 / A2JHE8 / FundRock M. Co.



Performance	1M	6M	YTD	1Y	2Y	3Y	5Y	Since start
Performance	-0.16%	+12.97%	+14.02%	+7.27%	+16.83%	+10.43%	+38.90%	+24.80%
Performance p.a.	-	-	-	+7.25%	+8.08%	+3.36%	+6.79%	+3.77%
Sharpe ratio	-0.72	1.96	2.64	0.29	0.34	-0.03	0.20	0.00
Volatility	8.05%	12.28%	12.91%	11.92%	12.76%	13.99%	14.74%	15.61%
Worst month	-	-0.93%	-0.93%	-5.18%	-7.71%	-8.52%	-8.52%	-8.52%
Best month	-	5.35%	5.35%	5.35%	6.86%	10.25%	10.25%	10.25%
Maximum loss	-2.15%	-4.53%	-4.53%	-8.58%	-15.62%	-17.35%	-17.35%	_

Distribution permission

Austria, Germany, Switzerland, Luxembourg

¹ Important note on update status: The displayed date refers exclusively to the calculation of the NAV.

² The Mountain-View Data Fund Rating calculates a computative ranking for funds using yield, volatility and trend data. For more information visit MVD Funds Rating

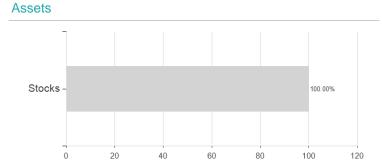
³ Displays the Ethical-Dynamical Ratio calculated according to standard criteria. The maximum value is 100. For more information visit EDA



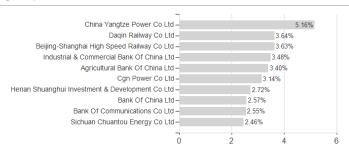


Market Access Stoxx China A Min.Var.I.UE / LU1750178011 / A2JHE8 / FundRock M. Co.

Assessment Structure



Largest positions



Countries Branches

