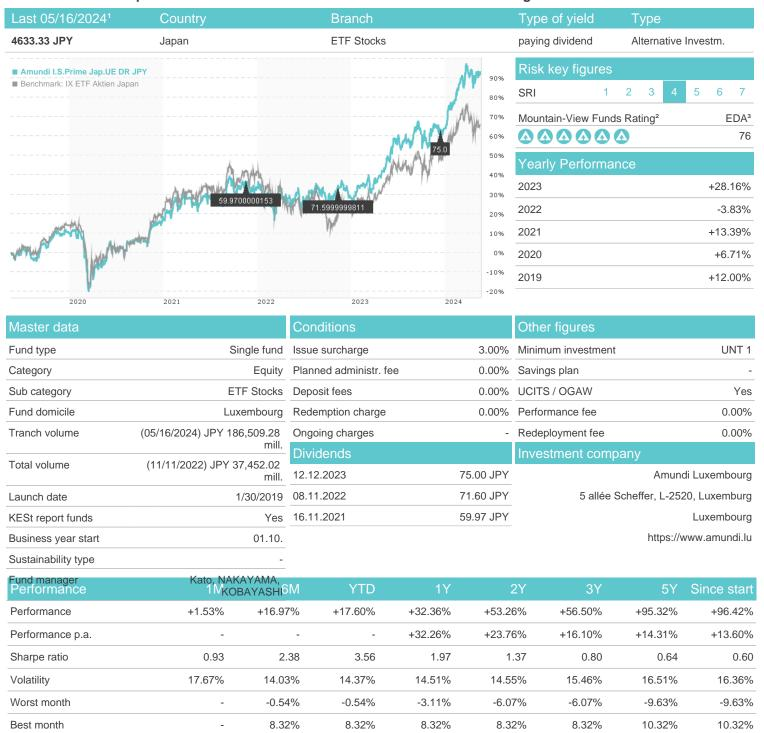




Amundi I.S.Prime Jap.UE DR JPY / LU1931974775 / A2PBLK / Amundi Luxembourg



Maximum loss

Austria, Germany, Luxembourg

-2.73%

-6.20%

-6.20%

-8.11%

-8.31%

-16.03%

-28.46%

¹ Important note on update status: The displayed date refers exclusively to the calculation of the NAV.
2 The Mountain-View Data Fund Rating calculates a computative ranking for funds using yield, volatility and trend data. For more information visit MVD Funds Rating

³ Displays the Ethical-Dynamical Ratio calculated according to standard criteria. The maximum value is 100. For more information visit EDA






Amundi I.S.Prime Jap.UE DR JPY / LU1931974775 / A2PBLK / Amundi Luxembourg

Assessment Structure

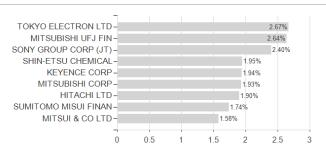
20



40

Largest positions

120



Countries Branches

80

100

