



Raiffeisen-Nachhaltigkeit-Aktien SZ T / AT0000A296N9 / 0A296N / Raiffeisen KAG

Last 05/28/2024 ¹	Region		Branch			Type of yield	Туре	
154.82 EUR	Worldwide		Mixed Sectors			reinvestment Equity Fund		d
■ Raiffeisen-Nachhaltigkeit-Aktie ■ Benchmark: IX Aktien Welt EUR	0.451 0.451	2022	0.5568	2024	55% 50% 45% 40% 35% 30% 25% 10% 5% 0% -5% -10% -15% -20%	Risk key figures SRI Mountain-View Fund A A A A Yearly Performa 2023 2022 2021 2020	Δ	5 6 7 EDA ³ 85 +10.71% -17.46% +32.50% +6.83%
Master data			Conditions			Other figures		
Fund type	Siı	ngle fund	Issue surcharge		4.00%	Minimum investment		UNT 0
Category	Equity				0.00%	Savings plan		-
Sub category	Mixed Sectors		Deposit fees 0.00%		0.00%	UCITS / OGAW		Yes
Fund domicile	Austria		Redemption charge 0.00%		0.00%	Performance fee		0.00%
Tranch volume	-		Ongoing charges		-	Redeployment fee		0.00%
Total volume	(05/28/2024) EUR 1,534.19 mill. 9/2/2019		Dividends			Investment comp	oany	
Launch date					0.56 EUR			aiffeisen KAG
KESt report funds	Yes				0.24 EUR	Mooslackengasse 12, 1190, Wie		
Business year start	01.04.		15.06.2021	5.2021 0.45 EUR				Austria
Sustainability type	Ethics	/ecology					https	s://www.rcm.at
Fund manager	TEAM							
Performance	1M	6	M YTD	1Y	2	2Y 3Y	5Y	Since start
Performance	+3.12%	+16.03	3% +9.31%	+13.48%	+16.0	9% +17.46%	-	+54.82%
Performance p.a.	-			+13.52%	+7.70	6% +5.50%	-	+9.66%
Sharpe ratio	5.08	3.	58 2.39	1.04	0	31 0.13	-	0.37
Volatility	8.53%	8.78	8.78%	9.37%	12.6	12.82%	0.00%	15.94%
Worst month	-	-3.15	5% -3.15%	-5.05%	-8.0	7% -9.38%	-12.97%	-12.97%
Best month	-	7.65	5% 5.33%	7.65%	8.7	8.73%	11.18%	11.18%
Maximum loss	-1.32%	-5.28	3% -5.28%	-10.78%	-14.79	9% -21.99%	0.00%	-

Distribution permission

Austria, Germany, Switzerland

¹ Important note on update status: The displayed date refers exclusively to the calculation of the NAV.
2 The Mountain-View Data Fund Rating calculates a computative ranking for funds using yield, volatility and trend data. For more information visit MVD Funds Rating


³ Displays the Ethical-Dynamical Ratio calculated according to standard criteria. The maximum value is 100. For more information visit EDA



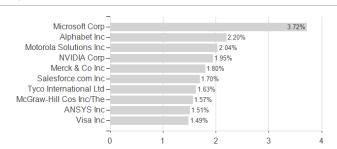


Raiffeisen-Nachhaltigkeit-Aktien SZ T / AT0000A296N9 / 0A296N / Raiffeisen KAG

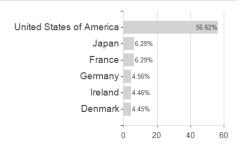
Assessment Structure



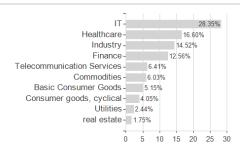
Largest positions



Countries Branches Currencies



20



100

