

# baha WebStation

www.baha.com

## LLB Anleihen Strategie CEEMENA R VT / AT0000A2CVR2 / 0A2CVR / LLB Invest KAG



i ype or yield i ype									
Full reinves	Fixed-Income Fund								
Risk key figures									
SRI	1	2	3	4	5	6	7		
						EDA <sup>3</sup> 69			
Yearly Pe	erforma	nce							
2023				+15.87%					
2022					-22.24%				
2021					+0.35%				

Master data		Conditions		Other figures	
Fund type	Single fund	Issue surcharge	3.00%	Minimum investment	UNT 0
Category	Bonds	Planned administr. fee	0.00%	Savings plan	-
Sub category	Bonds: Mixed	Deposit fees	0.00%	UCITS / OGAW	Yes
Fund domicile	Austria	Redemption charge	0.00%	Performance fee	0.00%
Tranch volume	(05/17/2024) EUR 0.920 mill.	Ongoing charges	-	Redeployment fee	0.00%
Total volume	(05/17/2024) EUR 157.92 mill.	Dividends		Investment company	
Launch date	2/17/2020				LLB Invest KAG
KESt report funds	Yes			Heß	gasse 1, 1010, Wien
Business year start	01.10.				Austria
Sustainability type	-				https://www.llb.at
Fund manager	LLB Invest Kapitalanlagegesellschaft				

Performance	1M	6M	YTD	1Y	2Y	3Y	5Y	Since start
Performance	+2.05%	+8.23%	+3.31%	+11.25%	+21.12%	-5.67%	-	-7.73%
Performance p.a.	-	-	-	+11.22%	+10.04%	-1.93%	-	-1.88%
Sharpe ratio	6.92	4.21	1.80	2.01	1.12	-0.81	-	-0.82
Volatility	3.48%	3.20%	2.95%	3.70%	5.55%	7.12%	0.00%	6.95%
Worst month	-	-0.48%	-0.48%	-1.23%	-4.69%	-10.68%	-13.35%	-13.35%
Best month	-	3.87%	3.36%	3.87%	5.98%	5.98%	5.98%	5.98%
Maximum loss	-0.44%	-1.18%	-1.18%	-2.97%	-7.04%	-29.82%	0.00%	-

Austria, Switzerland

1 Important note on update status: The displayed date refers exclusively to the calculation of the NAV. 2 The Mountain-View Data Fund Rating calculates a computative ranking for funds using yield, volatility and trend data. For more information visit <u>MVD Funds Rating</u> 3 Displays the Ethical-Dynamical Ratio calculated according to standard criteria. The maximum value is 100. For more information visit <u>EDA</u>

DISCLAIMER: The information on this page are for informational purposes only and should neither an offer to sell nor a solicitation for the purchase of the security or recommendation in favor of the security to be understood, baha GmbH assumes no liability despite thorough searches for the accuracy of the data. Funds data from: www.mountain-view.com. Fact Sheet created by: www.baha.com Created: 05/19/202-

#### LLB Anleihen Strategie CEEMENA R VT / AT0000A2CVR2 / 0A2CVR / LLB Invest KAG


**Duration** 

#### Assessment Structure

## Largest positions

97.75%

100



0.5

1.5

2.5

3.5

#### Hungary-9.51% Supranational-8.14% Romania -7.05% United Arab Emirates-6.26% Turkey-5.65% Bahrain-5.00% Uzbekistan -4 52% Serbia -3.45% Jersey 3.25% North Macedonia -2.80% 0 2 4 6 8 10

### Issuer

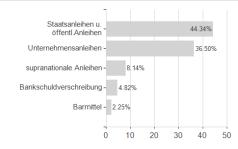
Assets

Bonds

Cash - 2.25%

0

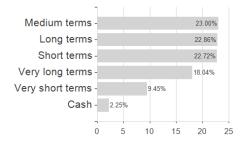
20



40

60

80



### Currencies

Countries

