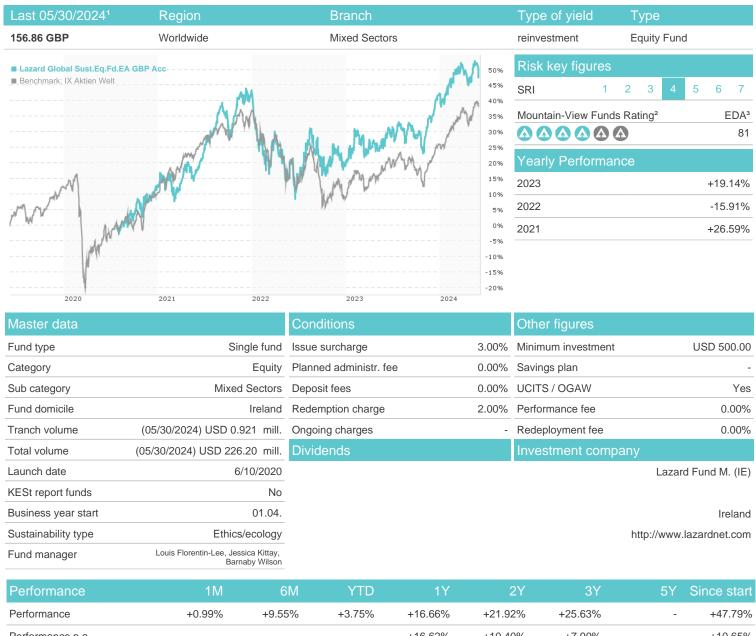




### Lazard Global Sust.Eq.Fd.EA GBP Acc / IE00BL0BMR06 / LAZA02 / Lazard Fund M. (IE)



Performance	1M	6M	YTD	1Y	2Y	3Y	5Y	Since start
Performance	+0.99%	+9.55%	+3.75%	+16.66%	+21.92%	+25.63%	-	+47.79%
Performance p.a.	-	-	-	+16.62%	+10.40%	+7.90%	-	+10.65%
Sharpe ratio	0.98	1.60	0.52	1.24	0.47	0.27	-	0.46
Volatility	9.14%	10.26%	10.93%	10.40%	14.24%	15.19%	0.00%	14.97%
Worst month	-	-3.60%	-3.60%	-3.60%	-6.01%	-9.59%	0.00%	-9.59%
Best month	-	7.93%	5.59%	7.93%	10.52%	10.52%	0.00%	10.52%
Maximum loss	-3.29%	-4.77%	-4.77%	-7.48%	-11.62%	-24.60%	0.00%	-

#### Distribution permission

Austria, Germany, Switzerland

<sup>1</sup> Important note on update status: The displayed date refers exclusively to the calculation of the NAV.

<sup>2</sup> The Mountain-View Data Fund Rating calculates a computative ranking for funds using yield, volatility and trend data. For more information visit MVD Funds Rating

<sup>3</sup> Displays the Ethical-Dynamical Ratio calculated according to standard criteria. The maximum value is 100. For more information visit



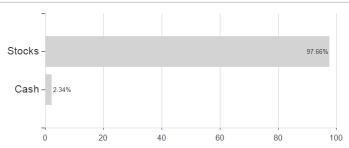



## Lazard Global Sust.Eq.Fd.EA GBP Acc / IE00BL0BMR06 / LAZA02 / Lazard Fund M. (IE)

#### Assessment Structure



# Assets Largest positions





Countries Branches Currencies

