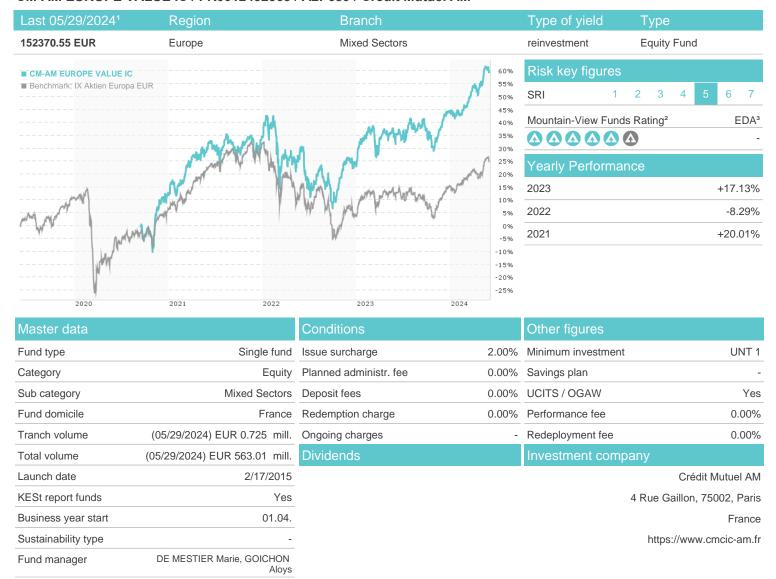




CM-AM EUROPE VALUE IC / FR0012432565 / A2P689 / Crédit Mutuel AM



Performance	1M	6M	YTD	1Y	2Y	3Y	5Y	Since start
Performance	+2.34%	+14.46%	+10.66%	+19.11%	+22.04%	+23.18%	-	+59.73%
Performance p.a.	-	-	-	+19.11%	+10.47%	+7.20%	-	+13.47%
Sharpe ratio	3.07	3.48	2.98	1.54	0.49	0.21	-	0.60
Volatility	9.34%	7.90%	8.26%	9.98%	13.74%	15.90%	0.00%	16.24%
Worst month	-	0.16%	0.16%	-4.84%	-11.81%	-11.81%	0.00%	-11.81%
Best month	-	6.96%	5.65%	6.96%	9.76%	9.76%	0.00%	19.86%
Maximum loss	-1.36%	-2.87%	-2.87%	-8.76%	-18.26%	-25.11%	0.00%	-

Distribution permission

Austria, Germany, Switzerland

¹ Important note on update status: The displayed date refers exclusively to the calculation of the NAV.

² The Mountain-View Data Fund Rating calculates a computative ranking for funds using yield, volatility and trend data. For more information visit MVD Funds Rating

³ Displays the Ethical-Dynamical Ratio calculated according to standard criteria. The maximum value is 100. For more information visit EDA



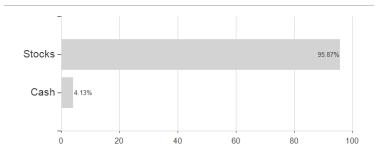


CM-AM EUROPE VALUE IC / FR0012432565 / A2P689 / Crédit Mutuel AM

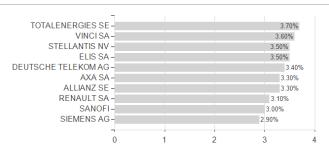
Assessment Structure

7 tooosoomont Otractar

Assets



Largest positions



Countries Branches

