



# Robeco Digital Innovations F EUR / LU1602110758 / A2P1G0 / Robeco Inst. AM

Last 05/21/2024 <sup>1</sup>	Region		Branch			Type of yield	Туре	
236.23 EUR	Worldwide	Vorldwide Sector Technology			reinvestment	Equity Fund		
■ Robeco Digital Innovations ■ Benchmark: IX Aktien Techn				\\\\\\\\\\\\\\\\\\\\\\\\\\\\\\\\\\\\\\	100% 90% 80% 70% 60% 50% 40% 30% 20% 10%	Risk key figures SRI 1  Mountain-View Func  A A A A A  Yearly Performa 2023 2022 2021 2020 2019	<b>A</b>	5 6 7  EDA <sup>3</sup> 80  +33.52%  -27.10%  +33.01%  +22.64%  +36.34%
2020	2021	2022	2023	2024				
Master data			Conditions			Other figures		
Fund type	Sing	gle fund	Issue surcharge		0.00%	Minimum investmen	t	UNT 1
Category	Equity		Planned administr. fee 0.00		0.00%	Savings plan		-
Sub category	Sector Technology		Deposit fees 0.0		0.00%	UCITS / OGAW		Yes
Fund domicile	Luxembourg		Redemption charge 0.0		0.00%	Performance fee		0.00%
Tranch volume			Ongoing charges		-	Redeployment fee		0.00%
Total volume	(05/21/2024) EUR 263.5	53 mill.	Dividends			Investment com	pany	
Launch date	5/2	24/2017					Ro	beco Inst. AM
KESt report funds		Yes				,	Weena 850, 30	14, Rotterdam
Business year start		01.01.						Netherlands
Sustainability type		-					https://ww	w.robeco.com
Fund manager	Marco van Lent, Steef Be							
Performance	1M	61		1Y		2Y 3Y	5Y	Since start
Performance	+6.08%	+20.41	% +10.90%	+25.30%	+39.1	8% +35.30%	+102.17%	+136.23%
Performance p.a.	-			+25.30%	+18.0	0% +10.59%	+15.10%	+13.07%
Sharpe ratio	9.16	3.0	04 1.85	1.53	0	.78 0.37	0.56	0.50
Volatility	11.60%	13.68	% 14.64%	14.09%	18.3	1% 18.50%	20.07%	18.59%
Worst month	-	-3.89	% -3.89%	-3.89%	-9.5	7% -10.58%	-12.55%	-12.55%
Best month	-	10.52	% 5.75%	10.52%	13.7	6% 13.76%	13.76%	13.76%
Maximum loss	-1.42%	-6.40	% -6.40%	-10.88%	-17.3	0% -29.68%	-31.57%	-


Austria, Germany, Switzerland

<sup>1</sup> Important note on update status: The displayed date refers exclusively to the calculation of the NAV.
2 The Mountain-View Data Fund Rating calculates a computative ranking for funds using yield, volatility and trend data. For more information visit MVD Funds Rating
3 Displays the Ethical-Dynamical Ratio calculated according to standard criteria. The maximum value is 100. For more information visit EDA

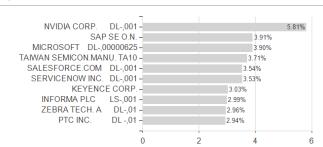




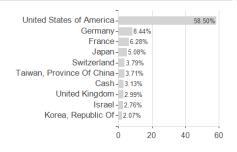
# Robeco Digital Innovations F EUR / LU1602110758 / A2P1G0 / Robeco Inst. AM



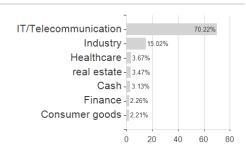
## Largest positions



**Branches** Currencies Countries



20



100

