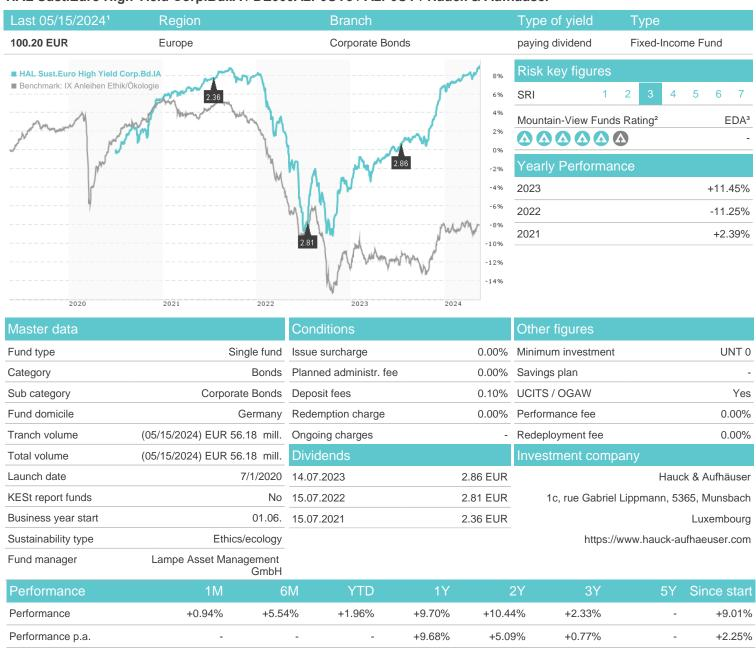




# HAL Sust.Euro High Yield Corp.Bd.IA / DE000A2P0UY3 / A2P0UY / Hauck & Aufhäuser



Performance	1M	6M	YTD	1Y	2Y	3Y	5Y	Since start
Performance	+0.94%	+5.54%	+1.96%	+9.70%	+10.44%	+2.33%	-	+9.01%
Performance p.a.	-	-	-	+9.68%	+5.09%	+0.77%	-	+2.25%
Sharpe ratio	4.00	3.96	0.97	2.78	0.31	-0.80	-	-0.45
Volatility	2.05%	1.93%	1.67%	2.12%	4.11%	3.84%	0.00%	3.52%
Worst month	-	0.07%	0.07%	-0.14%	-7.48%	-7.48%	0.00%	-7.48%
Best month	-	2.77%	2.40%	2.77%	5.05%	5.05%	0.00%	5.05%
Maximum loss	-0.35%	-0.70%	-0.70%	-1.22%	-8.19%	-16.50%	0.00%	-

# Distribution permission

Germany

<sup>1</sup> Important note on update status: The displayed date refers exclusively to the calculation of the NAV.
2 The Mountain-View Data Fund Rating calculates a computative ranking for funds using yield, volatility and trend data. For more information visit MVD Funds Rating

<sup>3</sup> Displays the Ethical-Dynamical Ratio calculated according to standard criteria. The maximum value is 100. For more information visit EDA

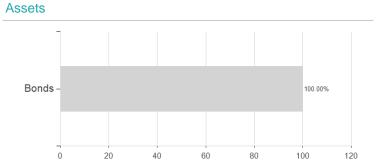




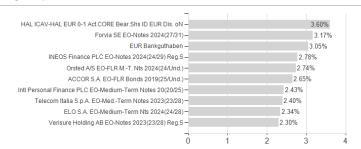
# HAL Sust.Euro High Yield Corp.Bd.IA / DE000A2P0UY3 / A2P0UY / Hauck & Aufhäuser

#### Assessment Structure

#### 7.33033IIICIII Otractare



## Largest positions



### Countries Duration

