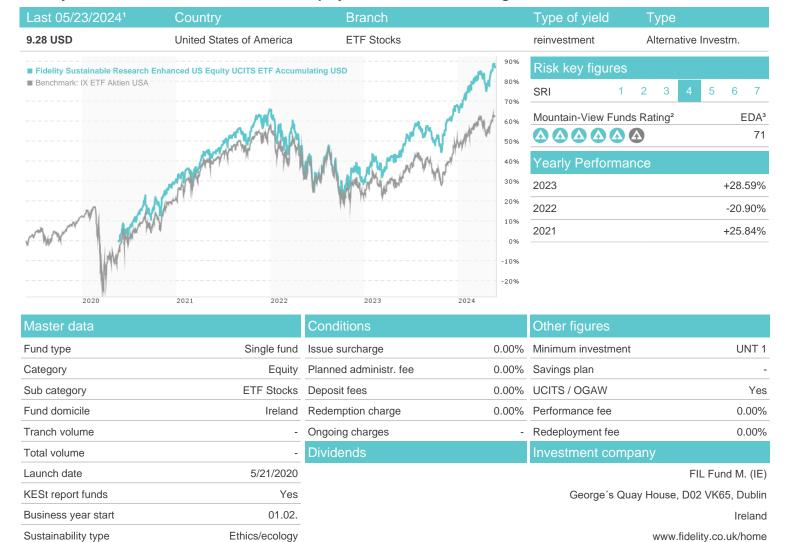




0.00%

Fidelity Sustainable Research Enhanced US Equity UCITS ETF Accumulating USD / IE00BKSBGS44 / A2P0ZN / FIL



Performance	1M	6M	YTD	1Y	2Y	3Y	5Y	Since start
Performance	+4.46%	+16.19%	+11.34%	+30.44%	+37.31%	+29.39%	-	+87.05%
Performance p.a.	-	-	-	+30.35%	+17.15%	+8.97%	-	+16.91%
Sharpe ratio	5.75	2.90	2.45	2.32	0.78	0.30	-	0.75
Volatility	11.54%	10.87%	11.44%	11.47%	17.13%	17.40%	0.00%	17.37%
Worst month	-	-3.89%	-3.89%	-4.45%	-9.27%	-9.38%	0.00%	-9.38%
Best month	-	9.64%	5.35%	9.64%	9.64%	9.64%	0.00%	11.23%

-9.57%

-17.07%

-26.08%

-5.32%

Distribution permission

Fund manager

Maximum loss

Austria, Germany, Switzerland

-1.68%

-5.32%

¹ Important note on update status: The displayed date refers exclusively to the calculation of the NAV.

² The Mountain-View Data Fund Rating calculates a computative ranking for funds using yield, volatility and trend data. For more information visit MVD Funds Rating

³ Displays the Ethical-Dynamical Ratio calculated according to standard criteria. The maximum value is 100. For more information visit EDA





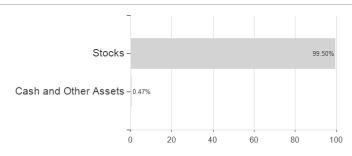
Fidelity Sustainable Research Enhanced US Equity UCITS ETF Accumulating USD / IE00BKSBGS44 / A2P0ZN / FIL

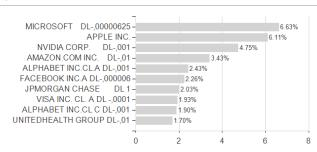
Assessment Structure



Assets

Largest positions





Countries Branches Currencies

